DATA SHEET

Three Phase Induction Motor - Squirrel Cage



Customer Product line : W22 Tru-Metric IE3 Three-Phase Product code: 15146480 Frame : 132S Cooling method : IC411 - TEFC Insulation class Mounting : F : B34L(E) Duty cycle : S1 Rotation¹ : Both (CW and CCW) Ambient temperature : -20°C to +40°C Starting method : Direct On Line Altitude : 1000 m.a.s.l. Approx. weight3 : 70.9 kg : IP55 Moment of inertia (J) : 0.0528 kgm² Protection degree Design : N 7.5 Output [HP] 7.5 7.5 Poles 4 4 4 Frequency [Hz] 50 50 60 Rated voltage [V] 380 415 230/460 Rated current [A] 10.6 10.2 18.1/9.07 L. R. Amperes [A] 102 97.9 189/94.3 LRC [A] 10.4 9.6 9.6 No load current [A] 8.86/4.43 4.40 5.10 Rated speed [RPM] 1775 1460 1470 Slip [%] 2.67 2.00 1.39 Rated torque [kgfm] 3.73 3.72 3.08 Locked rotor torque [%] 210 260 260 Breakdown torque [%] 370 430 300 Service factor 1.25 1.25 1.25 Temperature rise 80 K 80 K 80 K Locked rotor time 27s (cold) 15s (hot) 27s (cold) 15s (hot) 32s (cold) 18s (hot) Noise level² 56.0 dB(A) 56.0 dB(A) 58.0 dB(A) 25% 90.4 89.6 88.5 50% Efficiency (%) 75% 90.7 90.7 91.0 100% 90.3 90.8 91.7 25% 0.71 0.64 0.65 50% Power Factor 75% 0.82 0.76 0.77 100% 0.87 0.83 0.83 Losses at normative operating points (speed;torque), in percentage of rated output power P1 (0,9;1,0) 10.3 9.7 8.7 P2 (0,5;1,0) 7.9 7.4 6.6 7.1 P3 (0,25;1,0) 6.7 6.0 Losses (%) P4 (0,9;0,5) 6.1 5.8 5.2 P5 (0,5;0,5) 3.9 3.7 3.3 P6 (0,5;0,25) 3.0 2.8 2.5 P7 (0,25;0,25) 1.9 1.8 1.6 Drive end Non drive end Foundation loads Bearing type 6308 ZZ 6207 ZZ Max. traction : 208 kgf V'Ring V'Ring Sealing : 279 kaf Max. compression Lubrication interval Lubricant amount Mobil Polyrex EM Lubricant type This revision replaces and cancel the previous one, which These are average values based on tests with sinusoidal must be eliminated. power supply, subject to the tolerances stipulated in NEMA (1) Looking the motor from the shaft end. MG-1. (2) Measured at 1m and with tolerance of +3dB(A). (3) Approximate weight subject to changes after manufacturing process. (4) At 100% of full load.

| | Changes Summary | Performed | Checked | Date |
|------------|-----------------|-----------------------------|---------|----------|
| | | | | |
| | | | | |
| | | | Page | Revision |
| 14/01/2024 | | | 1/5 | |
| | | Changes Summary 14/01/2024 | | Page |

DATA SHEET

Three Phase Induction Motor - Squirrel Cage



| | | - Wotor Oquiro | . Gage | | | |
|--------------|----------------|-----------------|--------|-----------|---------|----------|
| Customer | : | | | | | |
| | | | | | | |
| Nistan | | | | | | |
| Notes | | | | | | |
| | | | | | | |
| | | | | | | |
| | | | | | | |
| | | | | | | |
| | | | | | | |
| | | | | | | |
| | | | | | | |
| | | | | | | |
| | | | | | | |
| | | | | | | |
| | | | | | | |
| | | | | | | |
| | | | | | | |
| | | | | | | |
| | | | | | | |
| | | | | | | |
| | | | | | | |
| | | | | | | |
| | | | | | | |
| | | | | | | |
| | | | | | | |
| | | | | | | |
| | | | | | | |
| | | | | | | |
| | | | | | | |
| | | | | | | |
| | | | | | | |
| | | | | | | |
| | | | | | | |
| | | | | | | |
| | | | | | | |
| | | | | | | |
| | | | | | | |
| | | | | | | |
| | | | | | | |
| | | | | | | |
| | | | | | | |
| | | | | | | |
| | | | | | | |
| | | | | | | |
| | | | | | | |
| | | | | | | |
| | | | | | | |
| | | | | | | |
| | | | | | | |
| | | | | | | |
| | | | | | | |
| | | | | | | |
| | | | | | | |
| | | 0. 0 | П | | | |
| Rev. | | Changes Summary | | Performed | Checked | Date |
| | | | | | | |
| Performed by | | | | | | |
| Checked by | | | | | Page | Revision |
| , | 4.4/0.4/0.00.4 | | | | 0/= | 1 |

LOAD PERFORMANCE CURVE

Three Phase Induction Motor - Squirrel Cage



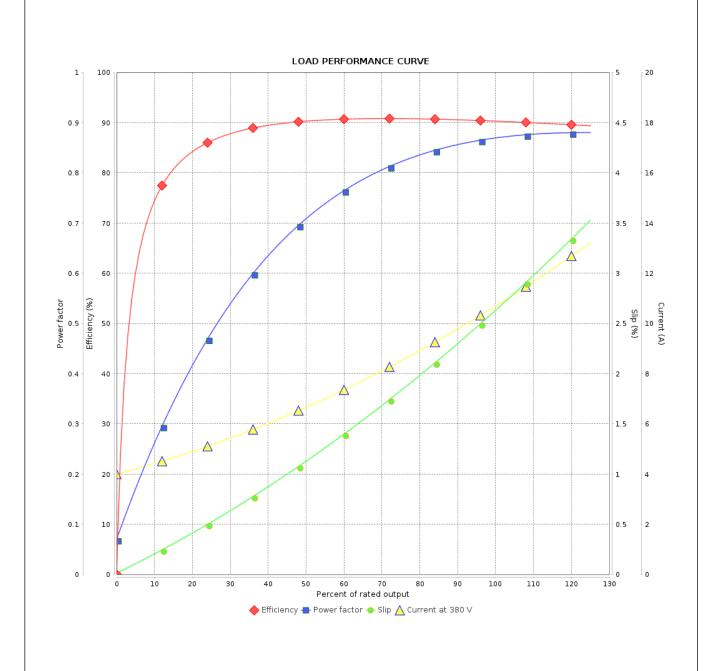
Customer :

Checked by

Date

14/01/2024

Product line : W22 Tru-Metric IE3 Three-Phase Product code : 15146480



| Performance | : 380 V 50 Hz 4P | | | | | |
|--|------------------|--|-----------|---|------|--|
| Rated current LRC Rated torque Locked rotor torque Breakdown torque Rated speed | | Moment of inertia (J) Duty cycle Insulation class Service factor Temperature rise Design | | : 0.0528 kgm² : S1 : F : 1.25 : 80 K : N | | |
| Rev. | Changes Summary | 233.5 | Performed | Checked | Date | |
| Performed by | | | | | | |

Page

3/5

Revision

LOAD PERFORMANCE CURVE

Three Phase Induction Motor - Squirrel Cage



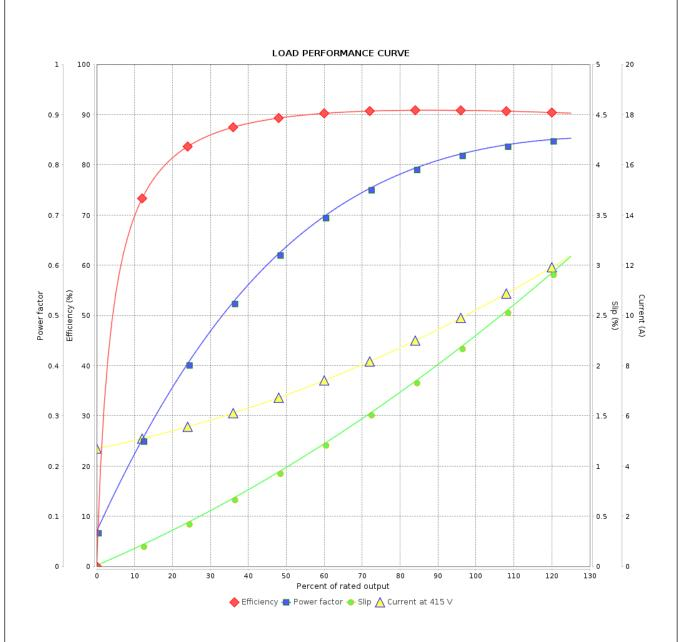
Customer :

Checked by

Date

14/01/2024

Product line : W22 Tru-Metric IE3 Three-Phase Product code : 15146480



| Performance | | : 415 V 50 Hz 4F | | | | | |
|---|---|--|---------------|--|---------------|---|------|
| Rated current LRC Rated torque Locked rotor tord Breakdown torqu Rated speed | • | : 10.2 A : 9.6 : 3.72 kgfm : 260 % : 370 % : 1470 rpm | Ir S Tr | Moment of Outy cycle asulation Service factoring the Comperation of th | class ctor | : 0.0528 kgm² : S1 : F : 1.25 : 80 K : N | 2 |
| Rev. | | Changes Sur | mmary | | Performed | Checked | Date |
| Performed by | | | | l | | | |

Page

4/5

Revision

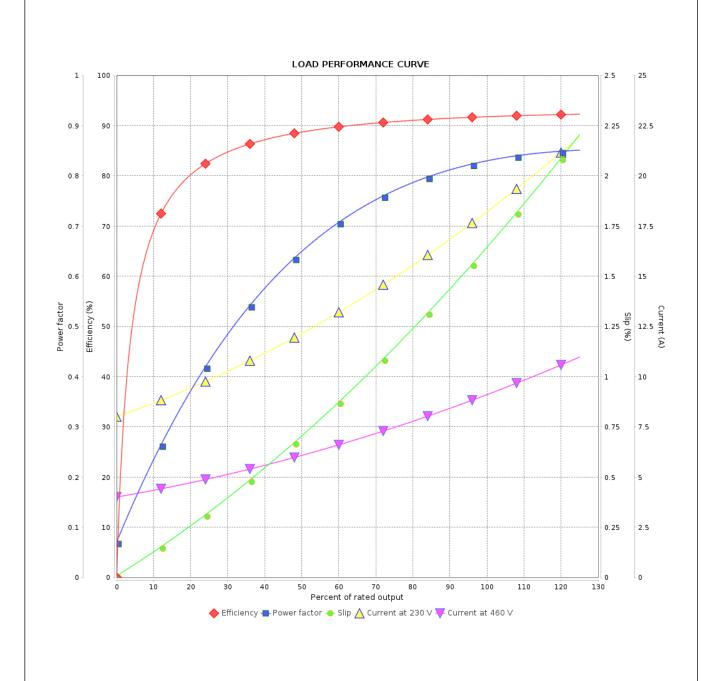
LOAD PERFORMANCE CURVE

Three Phase Induction Motor - Squirrel Cage



Customer

Product line : W22 Tru-Metric IE3 Three-Phase Product code: 15146480



| Performance | : 23 | 30/460 V 60 Hz 4P | | | | |
|---|------------|---------------------------------------|----------------------------------|---------|---|----------|
| Rated current LRC Rated torque Locked rotor torque Breakdown torque Rated speed | | 8.1/9.07 A 0.4 .08 kgfm 60 % | Moment of inertia (J) Duty cycle | | : 0.0528 kgm² : S1 : F : 1.25 : 80 K : N | |
| Rated speed : 1775 rpm Des Rev. Changes Summary | | | Performed | Checked | Date | |
| Performed by | | | | | | |
| Checked by Date | 14/01/2024 | - | | | Page 5 / 5 | Revision |