DATA SHEET

Three Phase Induction Motor - Squirrel Cage

:

Customer

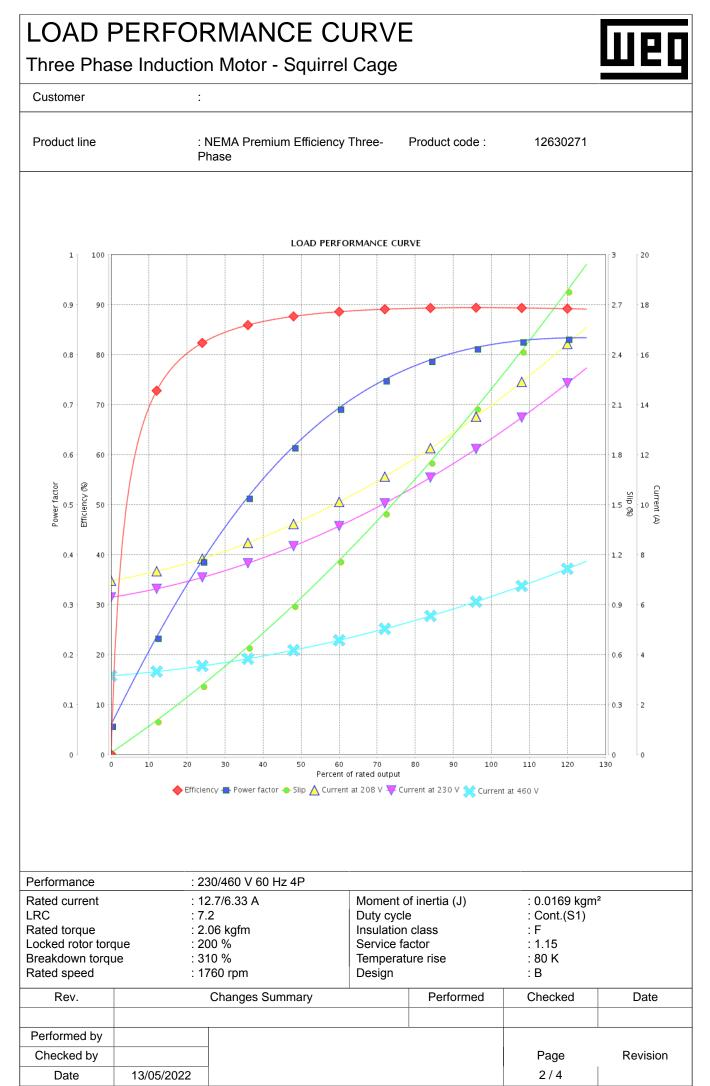
Poles 4 4 4 4 requency [Hz] 60 50 50 Rated voltage [V] 230/460 190/380 220/415 Rated voltage [V] 12.7/6.33 15.4/7.71 13.8/7.32 R. Amperes [A] 91.2/45.6 89.4/44.7 89.8/47.6 RC [A] 7.2x(Code J) 5.8x(Code G) 6.5x(Code H) No load current [A] 62.9/3.15 6.19/3.10 6.38/3.38 Rated speed [RPM] 1760 1445 1450 Slip [%] 2.22 3.67 3.33 Rated torque [kgfm] 2.06 2.51 2.50 ocked rotor torque [%] 200 1440 160 Breakdown torque [%] 310 220 250 Service factor 1.15 1.15 1.15 Emperature rise 80 K 80 K 80 K ocked rotor time 21s (cold) 12s (hot) 0s (cold) 0s (hot) 0s (cold) 0s (hot) Noise level ² 55.0 dB(A) 53.0 dB(A) 53.0 dB(A) <			: NEMA Premium Efficiency T Phase	hree- Product code	12630271		
Design :B Moment of inertia (J) :0.0169 kgm² Dutput [HP] 5 5 5 folds 4 4 4 requency [H2] 60 50 50 ated voltage [V] 230/460 190/380 220/415 ated current [A] 12.76.33 15.47.71 13.387.32 R. Amperse [A] 91.245.6 89.4/4.7 89.8/47.6 R. Amperse [A] 12.276.33 15.47.71 13.387.32 ated coruse [A] 12.260 6.190.10 6.380.38 ated speed [RPM] 1760 1445 1450 islad torque [kgfm] 2.06 2.51 2.50 cacked notor torque [%] 310 220 260 Service factor 1.15 1.15 1.15 Efficiency (%) 75% 88.5 87.3 87.6 100% 89.5 89.4 80.8 87.3 87.6 100% 0.82 0.71 0.67 75% 88.5 87.3 87.6	Insulation class Duty cycle Ambient temperature		: F : Cont.(S1) : -20°C to +40°C	Mounting Rotation ¹ Starting method	: F-1 : Both (CW and CCW) : Direct On Line		
ordes 4 4 4 4 requency [Hz] 60 50 50 Stated voltage [V] 230/460 190/380 220/415 Stated current [A] 12.7/6.33 15.4/7.71 13.8/7.32 R. Amperes [A] 7.2x(Code J) 5.8x(Code G) 6.5x(Code H) No load current [A] 6.29/3.15 6.19/3.10 6.38/3.38 Stated speed [RPM] 1760 1445 1450 Stated speed [RPM] 2.22 3.67 3.33 Stated speed [RPM] 2.00 140 160 Stated speed [RPM] 3.10 2.20 2.50 State data 8.5 8.7 8.7 Invise (sector time 2.15 (cold) 12s (hol) 05 (cold) 0s (hol) 05 (cold) 0s (hol) State data 8.5 8.2 8.7.9 9.6 Ef							
Frequency [Hz] 60 50 50 Rated voltage [M] 230/460 190/380 220/45 Rated current [A] 12.7/6.33 15.4/7.71 13.8/7.32 R. Amperes [A] 91.2/45.6 89.4/44.7 89.8/47.6 RC [A] 7.2x(Code J) 5.8/(Code G) 6.5%(Code H) No load current [A] 6.29/3.15 6.19/3.10 6.38/3.38 ated speed [RPM] 1760 1445 1450 Sile [%] 2.22 3.67 3.33 ated torque [%] 2.00 140 160 Service factor 1.15 1.15 1.15 Generature rise 2.60 2.61 2.50 Service factor 1.15 1.15 1.15 Efficiency (%) 55.0 dB(A) 53.0 dB(A) 55.0 dB(A) Socked rotor time 215 (coid) 12s (hol) 0.63 0.71 0.67 Checked P 65% 87.5 80.4 86.8 86.2 Efficiency (%) 75% 0.76 0.82 0.86	Dutput [HP]					5	
ated outgage [V] 230/460 190/380 220/415 baled outgent [A] 12.76.33 15.477.11 13.877.22 RC [A] 7.2x(Code J) 6.8x(Code G) 6.5x(Code H) Solid outgent [A] 7.2x(Code J) 6.8x(Code G) 6.5x(Code H) Solid outgent [A] 7.2x(Code J) 6.8x(Code G) 6.5x(Code H) Solid outgent [A] 7.2x(Code J) 6.8x(Code G) 6.5x(Code H) Solid outgent [A] 2.22 3.67 3.33 ated torque [kgfm] 2.00 140 160 Service factor 1.15 1.15 1.15 Envice factor 1.15 1.15 0.50 Service factor 5.0 0.04 89.3 Sector drot time 21s (cold) 12s (hot) 0s (cold) 0s (hot) 0s (cold) 0s (hot) Os (cold Os (hot) 5.0 0.44 89.3 Efficiency (%) 75% 88.5 87.3 87.6 Tows end Non drive end 50% 0.63 0.71 0.67 100% 0.82 <t< td=""><td></td><td></td><td>-</td><td></td><td></td><td>-</td></t<>			-			-	
Rated current [A] 12.7/6.33 15.4/7.71 13.8/7.32 R. Amperes [A] 91.245.6 89.444.7 89.8/47.6 RC [A] 7.2x(Code J) 5.8x(Code G) 6.5x(Code H) to load current [A] 6.29/3.15 6.19/3.10 6.38/3.38 tated speed [RPM] 1760 1445 1450 sile [%] 2.22 3.67 3.33 tated torque [Kgfm] 2.06 2.51 2.50 ocked robot forgue [%] 200 140 160 treakdown torque [%] 310 220 226 service factor 1.15 1.15 1.15 cocked robot ine 21s (cold) 12s (hot) 0s (cold) 0s (hot) 0s (cold) 0s (hot) cocked robot ine 21s (cold) 12s (hot) 0s (cold) 0s (hot) 0s (cold) 0s (hot) 0s (cold) 0s (hot) cocked robot ine 21s (cold) 12s (hot) 0s (cold) 0s (hot) 0s (cold) 0s (hot) 0s (cold) 0s (hot) cocked robot ine 21s (cold) 12s (hot) 0s (cold) 0s (hot) 0s (cold) 0s (hot) cocked robot ine 25% <							
R. Amperes [A] 91.245.6 89.444.7 89.847.6 RC [A] 7.2x(Code J) 5.8x(Code G) 6.5x(Code H) No load current [A] 6.29/3.15 6.19/3.10 6.38/3.38 Gated speed [RPM] 1760 1445 1450 Silp [%] 2.22 3.67 3.33 Gated speed [RPM] 2.06 2.51 2.50 Scket orbroruge [%] 200 140 160 Breakdown torque [%] 310 220 250 Scket orbor time 0.15 1.15 1.15 Gated schore factor 1.15 1.15 1.15 Gated schore factor 5.0 dB(A) 53 0 dB(A) 53 0 dB(A) Osise level? 55 0 dB(A) 53 0 dB(A) 53 0 dB(A) 53 0 dB(A) Science? 50% 88.5 87.3 87.6 Golds 88.5 87.3 87.6 0.44 0.44 Power Factor 75% 0.76 0.82 0.79 0.67 100% 0.82 0.86 <td></td> <td></td> <td></td> <td></td> <td></td> <td></td>							
RC [A] 7.2x(Code J) 5.8x(Code G) 6.5x(Code H) void current [A] 6.29/3.15 6.19/3.10 6.38/3.38 ated speed [RFM] 1760 1445 1450 Silp [%] 2.22 3.67 3.33 ated torque [kgfm] 2.06 2.51 2.50 cocked rotor torque [%] 200 140 160 Strakdown torque [%] 310 220 256 Service factor 1.15 1.15 1.15 feriperature rise 80 K 80 K 80 K cocked rotor torne 215 (colid) 125 (hot) 05 (colid) 05 (hot) 05 (dol) 05 (hot) cocked rotor time 215 (colid) 125 (hot) 53 0 dB(A) 53 0 dB(A) cocked rotor time 215 (colid) 125 (hot) 53 0 dB(A) 53 0 dB(A) forging 88.5 88.2 87.9 r5% 87.5 90.4 88.3 efficiency (%) 75% 0.76 0.82 0.79 100% 88.5 84.8 85.8 82.5							
No load current [A] 6.29/3.15 6.19/3.10 6.38/3.38 Rated speed [RPM] 1760 1445 1450 Slip [%] 2.22 3.67 3.33 Rated torque [%] 200 1440 160 Sreakdown torque [%] 200 140 160 Sreakdown torque [%] 310 220 250 Service factor 1.15 1.15 1.15 Emperature rise 80 K 80 K 80 K Jose level* 25% 04(A) 53.0 dB(A) 05.0 dB(A) Jose level* 25% 87.5 90.4 89.3 Efficiency (%) 50% 88.5 87.3 87.6 J00% 88.5 87.3 87.6 100% Power Factor 50% 0.63 0.71 0.67 J00% 0.82 0.04 0.85 0.85 Sealing : Without Without Max. compression :112 kgf Bearing type - -							
ated speed [RPM] 1760 1445 1450 Slip [%] 2.22 3.67 3.33 ated torque [kglm] 2.06 2.51 2.60 ocked rotor torque [%] 200 140 160 breakdown torque [%] 310 220 250 service factor 1.15 1.15 1.15 Emperature rise 80 K 80 K 80 K cocked rotor time 21s (cold) 12s (hot) 0s (cold) 0s (hot) 0s (cold) 0s (hot) cocked rotor time 21s (cold) 12s (hot) 0s (cold) 0s (hot) 0s (cold) 0s (hot) cocked rotor time 21s (cold) 12s (hot) 0s (cold) 0s (hot) 0s (cold) 0s (hot) cocked rotor time 25% 0.38 0.44 0.40 f50% 0.63 0.71 0.67 0.82 power Factor f50% 0.62 0.86 0.85 gealing : : . . Lubrication interval : . . . Lubrication interval : <td></td> <td>1</td> <td>· · · · · · · · · · · · · · · · · · ·</td> <td></td> <td></td> <td colspan="2"></td>		1	· · · · · · · · · · · · · · · · · · ·				
Silp [%] 2.22 3.67 3.33 Rated torque [kg/m] 2.06 2.51 2.50 Scked tor torque [%] 310 220 250 Service factor 1.15 1.15 1.15 Fervice factor 1.15 1.15 1.15 Fervice factor 1.15 1.15 1.15 Service factor 50.0 dB(A) 05 (cold) 0s (hot) 0s (cold) 0s (hot) Obse level* 55.0 dB(A) 53.0 dB(A) 53.0 dB(A) Sing 1%0 25% 87.5 90.4 89.3 Obse level* 55.0 dB(A) 53.0 dB(A) 53.0 dB(A) 53.0 dB(A) Power Factor 50% 0.88.5 88.2 87.3 87.6 Tob% 0.82 0.71 0.67 75% 0.76 0.82 0.79 Tob% 0.82 26.5Z 26.5Z 25.6Z 2.5Z							
Saled forque [kgfm] 2.06 2.51 2.50 cocked rotor torque [%] 200 140 160 reakdown torque [%] 310 220 250 iervice factor 1.15 1.15 1.15 1.15 iervice factor 21s (cold) 12s (hot) 0s (cold) 0s (hot) 0s (cold) 0s (hot) 0s (cold) 0s (hot) voise level? 55.0 dB(A) 53.0 dB(A) 53.0 dB(A) 53.0 dB(A) 25% 87.5 90.4 89.3 65.8 25% 88.5 88.2 87.9 75% 88.5 87.3 87.6 100% 89.5 84.8 85.8 25% 0.38 0.44 0.40 100% 0.82 0.96 0.85 Power Factor 75% 0.76 0.82 0.79 100% 0.82 0.86 0.85 1.12 kgf Sealing Withice with Sold 22Z 0.86 0.85 Lubrication interval - - -		-		-			
ocked rotor torque [%] 200 140 160 irreakdown torque [%] 310 220 250 irreakdown torque [%] 1.15 1.15 1.15 1.15 imperature rise 80 K 80 K 80 K 80 K 80 K ocked rotor time 21s (cold) 12s (hot) 0s (cold) 0s (hot)	Rated torque [kgfm]		2.06				
Bervice factor 1.15 1.15 1.15 1.15 1.15 Emperature rise 80 K 80 K 80 K 80 K 80 K cocked rotor time 21s (cold) 12s (hot) 0s (cold) 0s (hot) 0s (cold) 0s (hot) 0s (cold) 0s (hot) 0s (cold) 0s (hot) cocked rotor time 25% 87.5 90.4 89.3 87.9 Efficiency (%) 75% 88.5 87.3 87.6 90.4 89.3 Power Factor 50% 0.38 0.44 0.40 0.67 Power Factor 75% 0.76 0.82 0.79 100% 0.82 0.79 0.86 0.85 Bearing type : 6206 ZZ 6205 ZZ 0.86 0.85 Sealing : : - - - - Lubrication interval : : - - - - Lubrication triptaces and cancel the previous one, which must be eliminated. Mobil Polyrex EM Mc-1 - Notes	ocked rotor torqu	ie [%]				160	
This revision replaces and cancel the previous one, which must be eliminated. Drive end 6208 Z Notes 6208 Z Power Factor Drive end 75% On Antice 82.5 Box (a) 50.0 B(A) Sto (b) 50.0 B(A) This revision replaces and cancel the previous one, which must be eliminated. Efficiency (%) These are average values based on tests with sinusoidal power supply, subject to the tolerances stipulated in NEMA (3) Approximate weight subject or othange after manufacturing process. These are average values based on tests with sinusoidal power supply, subject to the tolerances stipulated in NEMA (3) Approximate weight subject or othange after manufacturing process. These are average values based on tests with sinusoidal power supply, subject to the tolerances stipulated in NEMA (3) Approximate weight subject to changes after manufacturing process. These are average values based on tests with sinusoidal power supply, subject to the tolerances stipulated in NEMA (4) At 100% of full load. Rev. Changes Summary Performed Checked by Performed by Page Revision	Breakdown torque [%]						
Locked rotor time 21s (cold) 12s (hot) Os (cold) 0s (hot) Os (cold) 0s (hot) Voise level* 55 0 dB(A) 53.0 dB(A) 53.0 dB(A) 53.0 dB(A) Efficiency (%) 50% 88.5 90.4 89.3 25% 88.5 90.4 89.3 Fficiency (%) 75% 88.5 87.3 87.6 100% 89.5 84.8 85.8 0.44 0.40 Power Factor 50% 0.63 0.71 0.67 0.62 0.79 100% 0.82 0.38 0.44 0.40 0.85	Service factor						
Noise level* 55.0 dB(A) 53.0 dB(A) 53.0 dB(A) Efficiency (%) 55.0 dB(A) 53.0 dB(A) 89.3 Efficiency (%) 55.0 dB(A) 88.5 88.2 87.9 100% 88.5 88.2 87.3 87.6 100% 89.5 84.8 85.8 Power Factor 50% 0.63 0.71 0.67 75% 0.76 0.82 0.79 0.66 0.85 Bearing type : 6206 ZZ 6205 ZZ Max. traction : 112 kgf Sealing : Without Without Max. compression : 149 kgf Lubrication interval : - - - - Lubricati are duting top coses. (1) Looking the motor from the shaft end. (2) Measured at 1 m and with	Temperature rise						
25% 87.5 90.4 89.3 Efficiency (%) 75% 88.5 87.3 87.6 75% 88.5 87.3 87.6 100% 89.5 84.8 85.8 Power Factor 50% 0.63 0.71 0.67 0.62 0.79 100% 0.82 0.79 10.67 75% 0.82 0.86 0.85 84.8 85.8 112 kgf Max. traction 114 kgf Max. traction 114 kgf Max. traction 149 kgf Max							
Efficiency (%) 50% 88.5 88.5 88.2 87.9 75% 88.5 87.3 87.6 100% 89.5 84.8 85.8 Power Factor 50% 0.63 0.71 0.67 75% 0.76 0.82 0.79 100% 0.82 0.79 0.86 0.85 Bearing type : 6206 ZZ 6205 ZZ Max. traction : 112 kgf Sealing : : - - - Lubrication interval : - - - Lubricant amount : - - - Lubricant amount : - - - Lubricant type : Mobil Polyrex EM Max. traction : 149 kgf Notes USABLE @208V 14.0A SF 1.00 SFA 14.0A MG-1. - - (2) Measured at 1m and with tolerance of +3dB(A). . - - (2) Measured at 1m and with tolerance of +3dB(A). . -	Noise level ²	0.50/				. ,	
Efficiency (%) 75% 88.5 87.3 87.6 100% 89.5 84.8 85.8 Power Factor 50% 0.38 0.44 0.40 Power Factor 50% 0.63 0.71 0.67 75% 0.76 0.82 0.79 0.66 0.85 Bearing type : 6206 ZZ 6205 ZZ Max. traction : 112 kgf Sealing : Without Without Max. compression : 149 kgf Lubrication interval : - - - Lubricant amount : - - - Lubrication interval : - - - Lubricant type : Mobil Polyrex EM Max. compression : 149 kgf Notes USABLE @208V 14.0A SF 1.00 SFA 14.0A MG-1. Were supply, subject to the tolerances stipulated in NEMA (1) Looking the motor from the shaft end. (2) Measured at 1m and with tolerance of +3dB(A). . (3) Approximate weight subject to changes after manufacturing process.							
100% 89.5 84.8 85.8 Power Factor 50% 0.63 0.71 0.67 75% 0.76 0.82 0.79 100% 0.82 0.82 0.79 100% 0.82 0.82 0.85 Bearing type : 6206 ZZ 6205 ZZ Sealing :: Without Without Bearing Seal Bearing Seal Bearing Seal Lubrication interval : - - Lubricant mount : - - Lubrication interval : - - Lubrication replaces and cancel the previous one, which must be eliminated. These are average values based on tests with sinusoidal power supply, subject to the tolerances stipulated in NEMA MG-1. (1) Looking the motor from the shaft end. (2) Measured at 1m and with tolerance of +3dB(A). (3) Approximate weight subject to changes after manufacturing process. MG-1. Performed by	Efficiency (%)						
Power Factor 25% 0.38 0.44 0.40 Formation of the staff end. (2) Measured at 1m and with tolerance of +3dB(A). (3) Approximate weight subject to changes after manufacturing process. (4) At 100% of full load. 0.88 0.44 0.40 Power Factor 50% 0.63 0.71 0.67 75% 0.76 0.82 0.79 Drive end Sealing type : 6206 ZZ 6205 ZZ Sealing : Without Bearing Seal Foundation loads Max. traction Max. traction interval : - . : - Lubrication interval : - . : - Mobil Polyrex EM Max. compression Notes USABLE @208V 14.0A SF 1.00 SFA 14.0A							
Power Factor 50% 0.63 0.71 0.67 75% 0.76 0.82 0.79 100% 0.82 0.86 0.85 Bearing type : 6206 ZZ 6205 ZZ Sealing : Without Without Bearing Seal Bearing Seal Bearing Seal Lubrication interval : - - Lubricant amount : - - Lubricant type : Mobil Polyrex EM Max. compression Notes USABLE @208V 14.0A SF 1.00 SFA 14.0A These are average values based on tests with sinusoidal mower supply, subject to the tolerances stipulated in NEMA (1) Looking the motor from the shaft end. (2) Measured at 1m and with tolerance of +3dB(A). Galder MG-1. (3) Approximate weight subject to changes after manufacturing process. (4) At 100% of full load. Performed Chacked by Rev. Changes Summary Performed Checked Date Page Revision Revision Revision Revision							
Power Pactor 75% 0.76 0.82 0.79 100% 0.82 0.86 0.85 Bearing type : 6206 ZZ 6205 ZZ Sealing : Without Without Max. traction : 112 kgf Lubrication interval : - - - - Lubricant amount : - - - - Lubricant amount : - - - - Lubricant type : Mobil Polyrex EM Max. compression : 149 kgf Notes USABLE @208V 14.0A SF 1.00 SFA 14.0A Fees are average values based on tests with sinusoidal power supply, subject to the tolerances stipulated in NEMA (1) Looking the motor from the shaft end. Moes supply, subject to the tolerances stipulated in NEMA (3) Approximate weight subject to changes after manufacturing process. MG-1. (4) At 100% of full load. Rev. Changes Summary Performed Checked Date Performed by							
Image: 100% 0.82 0.86 0.85 Bearing type : 6206 ZZ 6205 ZZ 6205 ZZ Sealing : Without Without Max. compression : 112 kgf Lubrication interval : - - - Lubricant mount : - - - Lubricant type : Mobil Polyrex EM Motes Notes USABLE @208V 14.0A SF 1.00 SFA 14.0A These are average values based on tests with sinusoidal power supply, subject to the tolerances stipulated in NEM4 MG-1. : - (2) Measured at 1m and with tolerance of +3dB(A). : (3) Approximate weight subject to changes after manufacturing process. . (4) At 100% of full load. Encoded by	Power Factor						
Drive end Bearing type Drive end 6206 ZZ Non drive end 6205 ZZ Foundation loads Max. traction Hard to the state Max. compression Hard to the state Max. traction Sealing : Without Bearing Seal Bearing Seal Lubricant amount : 112 kgf Lubrication interval : - - Lubricant amount : - - Lubricant type : Mobil Polyrex EM Most Notes USABLE @208V 14.0A SF 1.00 SFA 14.0A These are average values based on tests with sinusoidal power supply, subject to the tolerances stipulated in NEMA MG-1. This revision replaces and cancel the previous one, which must be eliminated. These are average values based on tests with sinusoidal power supply, subject to the tolerances stipulated in NEMA MG-1. (2) Measured at 1m and with tolerance of +3dB(A). Galaction form the shaft end. (3) Approximate weight subject to changes after manufacturing process. Mod full load. Rev. Changes Summary Performed Checked Date Performed by							
USABLE @208V 14.0A SF 1.00 SFA 14.0A This revision replaces and cancel the previous one, which must be eliminated. (1) Looking the motor from the shaft end. (2) Measured at 1m and with tolerance of +3dB(A). (3) Approximate weight subject to changes after manufacturing process. (4) At 100% of full load. Rev. Changes Summary Performed Checked Date Performed by	Sealing Lubrication interval Lubricant amount		E 6206 ZZ 6205 ZZ Without Without Bearing Seal Bearing Seal	Max. traction Max. compression			
must be eliminated. power supply, subject to the tolerances stipulated in NEMA (1) Looking the motor from the shaft end. power supply, subject to the tolerances stipulated in NEMA (2) Measured at 1m and with tolerance of +3dB(A). MG-1. (3) Approximate weight subject to changes after manufacturing process. MG-1. (4) At 100% of full load. Performed Checked Performed by Page Revision							
Performed by Page Revision	I his revision repla	ed.	-	power supply, subject			
Checked by Page Revision	must be eliminate (1) Looking the m (2) Measured at 1 (3) Approximate v manufacturing pro	1m and with to weight subject ocess.					
	must be eliminate (1) Looking the m (2) Measured at 1 (3) Approximate v manufacturing pro (4) At 100% of ful	1m and with to weight subject ocess.	t to changes after	Performe	d Checked	Date	
	must be eliminate (1) Looking the m (2) Measured at 1 (3) Approximate v manufacturing pro (4) At 100% of ful Rev.	1m and with to weight subject ocess.	t to changes after	Performe	d Checked	Date	
	must be eliminate (1) Looking the m (2) Measured at 1 (3) Approximate v manufacturing pro (4) At 100% of ful Rev. Performed by	1m and with to weight subject ocess.	t to changes after	Performe			

 te
 13/05/2022
 1 / 4

 This document is exclusive property of WEG S/A. Reprinting is not allowed without written authorization of WEG S/A.

 Subject to change without notice





This document is exclusive property of WEG S/A. Reprinting is not allowed without written authorization of WEG S/A.

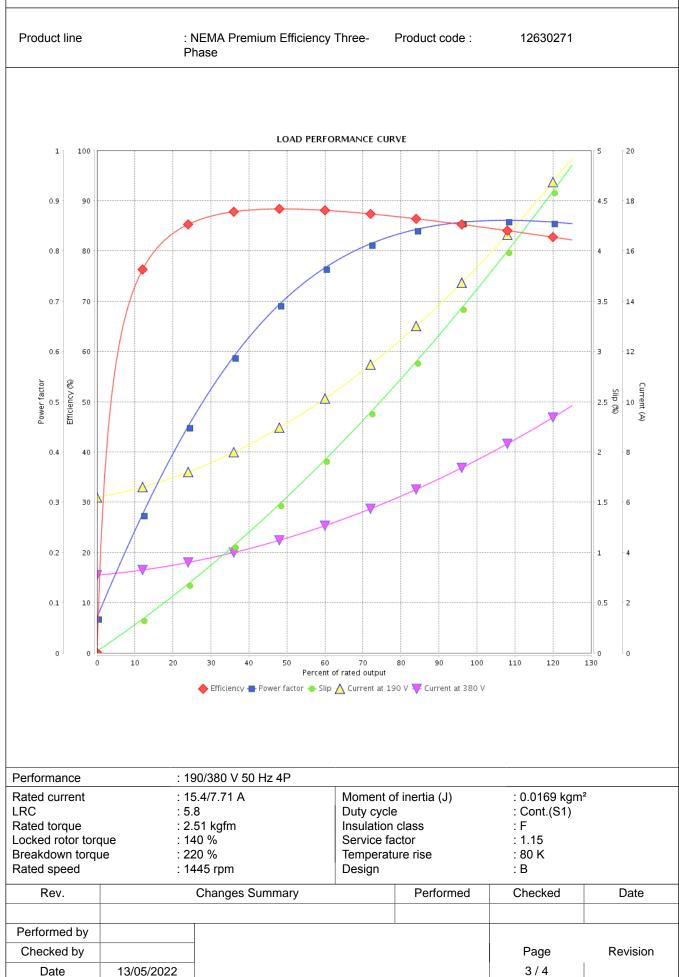
Subject to change without notice

LOAD PERFORMANCE CURVE

Three Phase Induction Motor - Squirrel Cage

:

Customer



This document is exclusive property of WEG S/A. Reprinting is not allowed without written authorization of WEG S/A.

Subject to change without notice

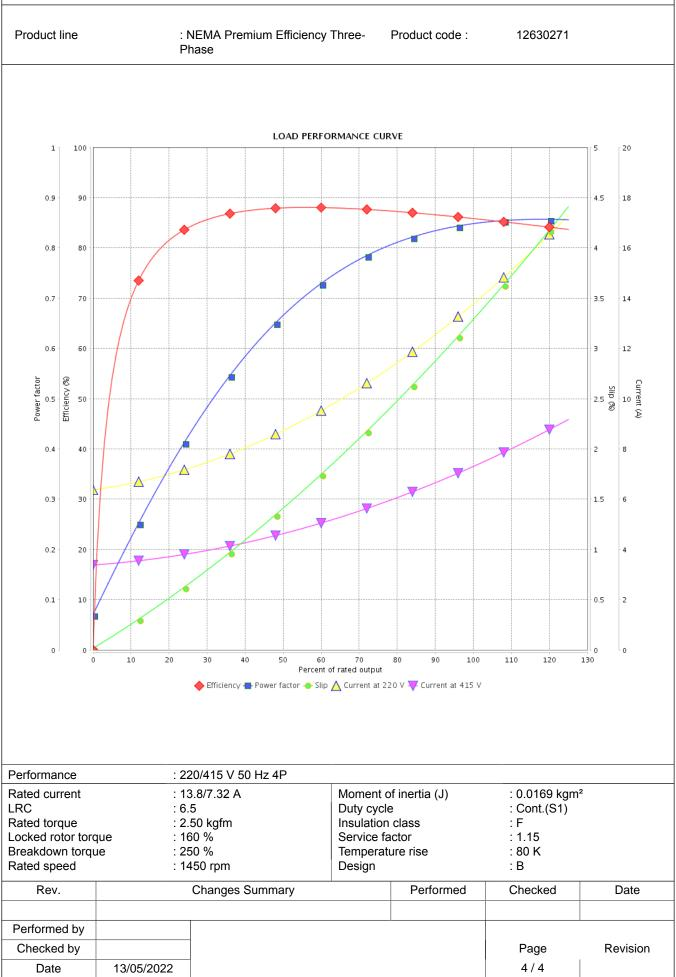
LOAD PERFORMANCE CURVE

Three Phase Induction Motor - Squirrel Cage

:



Customer



This document is exclusive property of WEG S/A. Reprinting is not allowed without written authorization of WEG S/A. Subject to change without notice