DATA SHEET

Three Phase Induction Motor - Squirrel Cage

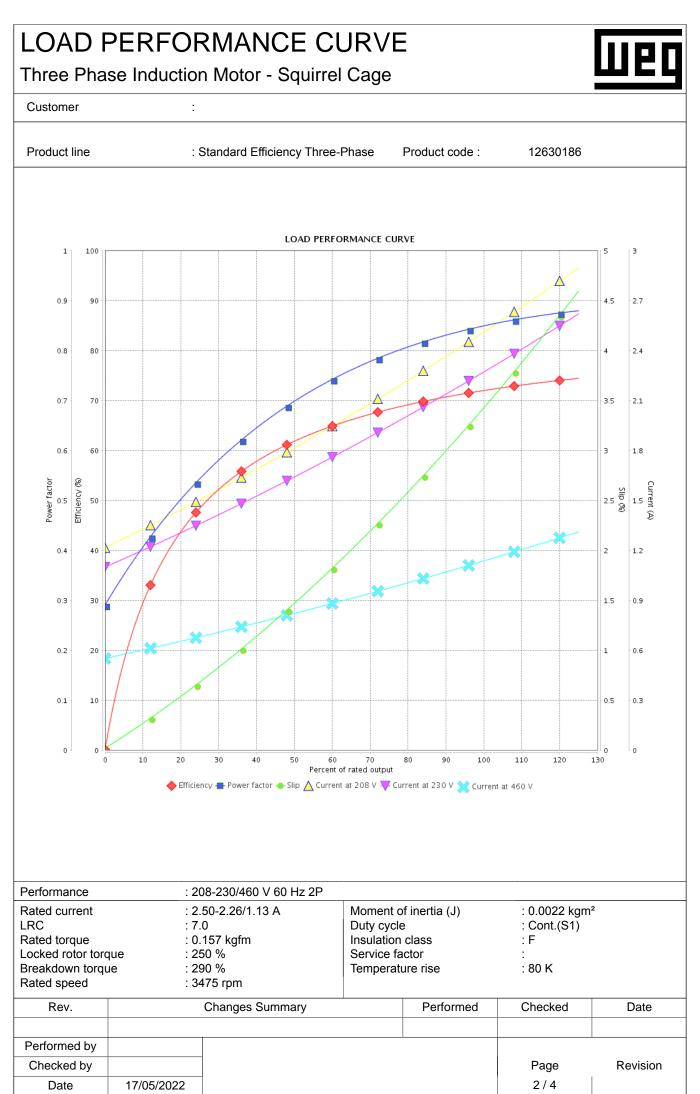
:

Customer

		: Standard Efficiency Three-F	Phase Product code :	12630186
Frame Insulation class Duty cycle Ambient temperature Altitude Protection degree		: 56 : F : Cont.(S1) : -20°C to +40°C : 1000 m.a.s.l. : IP55	Cooling method Mounting Rotation ¹ Starting method Approx. weight ³ Moment of inertia (J)	: IC411 - TEFC : F-1 : Both (CW and CCW) : Direct On Line : 9.3 kg : 0.0022 kgm ²
Output [HP]		0.75	0.75	0.75
Poles		2	2	2
Frequency [Hz]		60	50	50
Rated voltage [V]		208-230/460	190-220/380	415
Rated current [A]		2.50-2.26/1.13	2.52-2.18/1.26	1.20
L. R. Amperes [A]		17.5-15.8/7.91	13.9-12.0/6.93	7.56
LRC [A]		7.0x(Code K)	5.5x(Code G)	6.3x(Code J)
No load current [A]		0.948-1.10/0.550	1.05-0.909/0.526	0.665
Rated speed [RPM]		3475	2825	2860
Slip [%] Rated tergue [kafm]		3.47	5.83	4.67
Rated torque [kgfm] Locked rotor torque [%]		0.157 250	0.193	0.190
Breakdown torque [%]		290	220	220
Service factor		230	1.00	1.00
Temperature rise		80 K	1.00 105 K	80 K
Locked rotor time		41s (cold) 23s (hot)	52s (cold) 29s (hot)	43s (cold) 24s (hot)
Noise level ²		68.0 dB(A)	65.0 dB(A)	65.0 dB(A)
Efficiency (%)	25%			
	50%	62.0	70.3	68.1
	75%	68.0	73.4	72.8
	100%	72.0	73.0	73.9
Power Factor	25%	0.70		
	50%	0.70	0.77	0.68
	75% 100%	0.79 0.85	0.86	0.80
	100 /8	Drive end Non drive end		0.80
Bearing type Sealing Lubrication interval		: 6203 ZZ 6202 ZZ : V'Ring Without Bearing Sea	Max. traction Max. compression	: 11 kgf : 21 kgf
Lubrication interval				
Lubricant type		: Mobil Polyrex EM		
Notes USABLE @208∨	′ SF 1.00			
must be eliminate (1) Looking the m (2) Measured at	ed. notor from the 1m and with t weight subjec ocess.	ncel the previous one, which e shaft end. olerance of +3dB(A). tt to changes after		based on tests with sinusoidal ne tolerances stipulated in NEMA
must be eliminate (1) Looking the m (2) Measured at (3) Approximate manufacturing pr	ed. notor from the 1m and with t weight subjec ocess.	shaft end. olerance of +3dB(A).	power supply, subject to the	
must be eliminate (1) Looking the m (2) Measured at (3) Approximate manufacturing pr (4) At 100% of fu	ed. notor from the 1m and with t weight subjec ocess.	e shaft end. olerance of +3dB(A). et to changes after	power supply, subject to the MG-1.	ne tolerances stipulated in NEMA
must be eliminate (1) Looking the m (2) Measured at (3) Approximate manufacturing pr (4) At 100% of fu Rev.	ed. notor from the 1m and with t weight subjec ocess.	e shaft end. olerance of +3dB(A). et to changes after	power supply, subject to the MG-1.	ne tolerances stipulated in NEM
must be eliminate (1) Looking the m (2) Measured at 7 (3) Approximate w manufacturing pr (4) At 100% of fu Rev. Performed by	ed. notor from the 1m and with t weight subjec ocess.	e shaft end. olerance of +3dB(A). et to changes after	power supply, subject to the MG-1.	ne tolerances stipulated in NEMA
must be eliminate (1) Looking the m (2) Measured at (3) Approximate manufacturing pr (4) At 100% of fu Rev.	ed. notor from the 1m and with t weight subjec ocess.	e shaft end. olerance of +3dB(A). tt to changes after Changes Summary	power supply, subject to the MG-1.	ne tolerances stipulated in NEMA

This document is exclusive property of WEG S/A. Reprinting is not allowed without written authorization of WEG S/A. Subject to change without notice





This document is exclusive property of WEG S/A. Reprinting is not allowed without written authorization of WEG S/A.

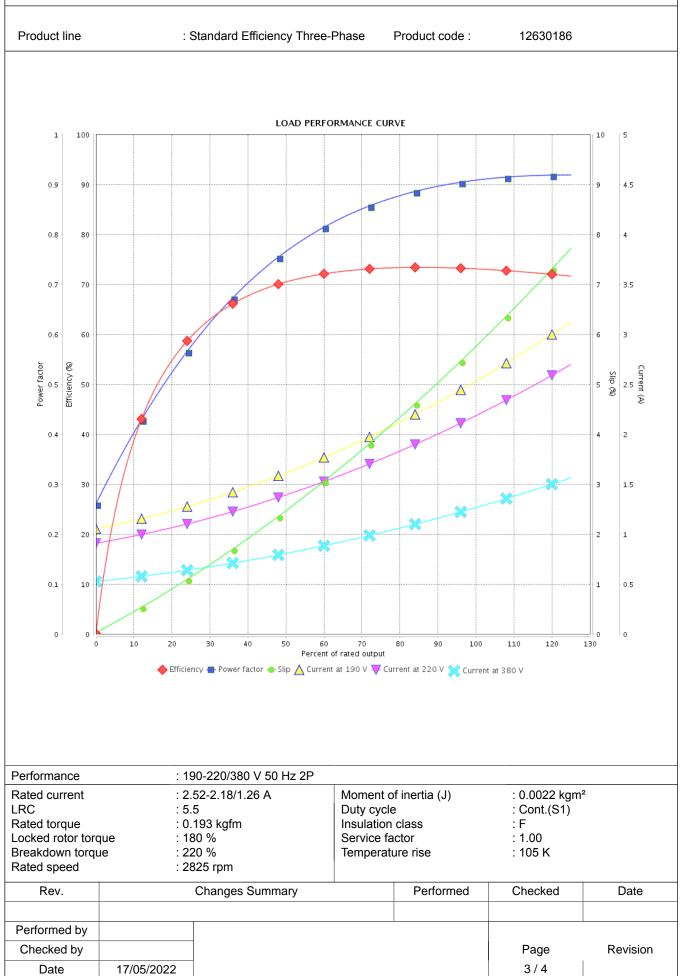
Subject to change without notice

LOAD PERFORMANCE CURVE

Three Phase Induction Motor - Squirrel Cage

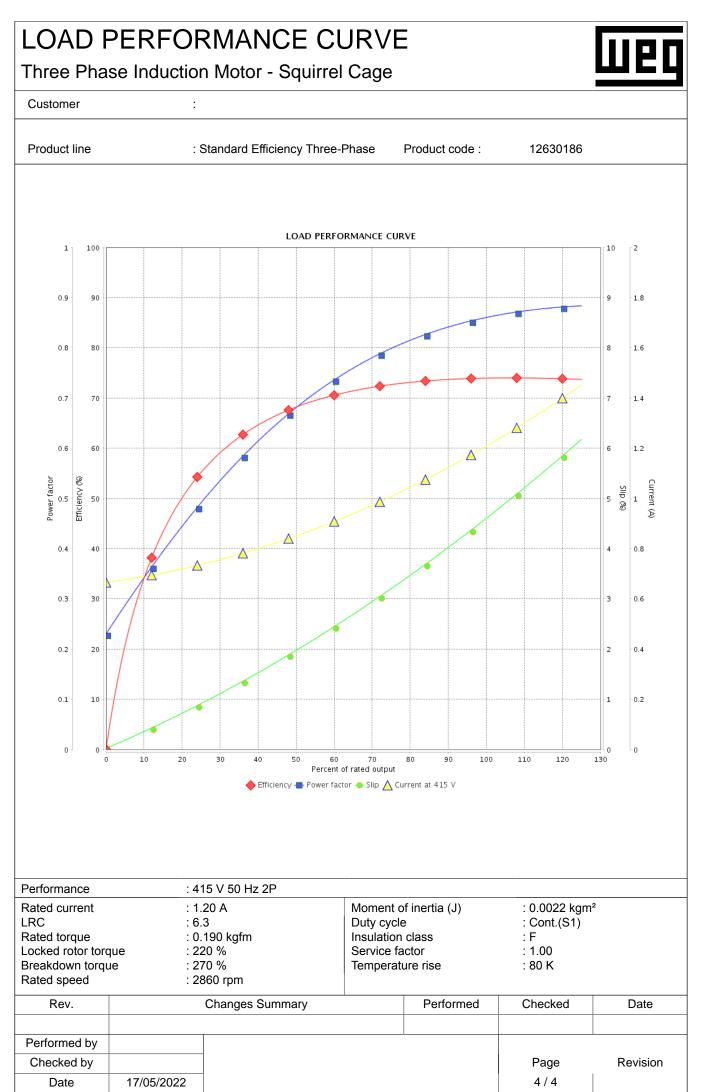
:

Customer



This document is exclusive property of WEG S/A. Reprinting is not allowed without written authorization of WEG S/A.

Subject to change without notice



This document is exclusive property of WEG S/A. Reprinting is not allowed without written authorization of WEG S/A.

Subject to change without notice