DATA SHEET

Three Phase Induction Motor - Squirrel Cage

:



Customer

Ambient temperature : 20°C to +40°C Starting method : Direct On Line Attitude : 1000 m.a.sl. Approx. weight ¹ : 27.8 kg Design : B	Product line		: General High Efficier Phase	ncy Three	e- Pro	oduct code :	110744	188	
Altitude : 1000 m.a.s.i. ApproX.weight ⁴ : 27.8 kg Protection degree : IP21 Mment of inertia (J) : 0.0054 kgm ² Design :: B S 5 5 5 Dutput [HP] : 5 S 5 5 5 Frequency [Hz] : 60 50 50 50 50 Rated voltage [V] : 230/460 380 400 415 Rated voltage [V] : 230/460 380 400 415 Rated voltage [V] : 230/460 380 400 415 Rated voltage [V] : 230/460 380 400 417 No load current [A] : 560/260 : 270 3.30 3.80 Rated speed [RPM] : 3610 160 180 126 1.26 1.26 Reakdow notrogue [kg/m] : 103 1.26 1.26 1.26 1.26 Breakdow notrogue [kg/m] : 103 : 126 100 : 105 K 105 K 105 K Ibreakdown toro	Insulation class Duty cycle		: F : Cont.(S1)		Mounting Rotation ¹		: F-1 : Both (CW and CCW)		
Output [HP] 5 5 5 5 5 Poles 2	Altitude Protection degree		: 1000 m.a.s.l. : IP21		Approx. weight ³ : 27.			8 kg	
Poles 2 <td>-</td> <td></td> <td></td> <td></td> <td></td> <td></td> <td></td> <td></td> <td></td>	-								
Frequency [Hz] 60 50 50 50 50 Rated voltage [V] 230/460 380 400 415 Rated current [A] 12.56624 7.74 7.39 7.30 R. Amperes [A] 88.6/44.3 43.3 45.8 48.2 No load current [A] 5.60/2.80 2.70 3.30 3.80 Valed speed [RPM] 3510 2875 2860 2900 Stated speed [RPM] 1.03 1.26 1.26 1.25 cocked rotor torque [%] 180 160 160 180 Service factor 1.15 1.00 1.00 1.00 1.00 Service factor 1.15 1.00 1.00 1.00 1.00 Isorked torb trape [%] 250 62.5 82.5 82.5 82.5 Service factor 1.15 1.00 1.00 1.00 1.00 Sealing 25% 64.0 84.0 84.0 84.0 Power Factor 50% 0.70			_					-	
ated voltage [V] 230/460 380 400 415 Rated current [A] 12.5/6.24 7.74 7.39 7.30 R. Amperes [A] 86.6/44.3 43.3 45.8 48.2 R.C [A] 7.13(Code H) 5.5/Code G) 6.2x(Code H) 6.5/Code G) No load current [A] 5.6/Code G) 6.2x(Code H) 6.5/Code G) 6.2x(Code H) Stated speed [RPM] 3510 2875 2880 2800 2800 Stated torque [kgfm] 1.03 1.26 1.28 1.28 1.26 1.28 cocked rotor torque [%] 180 150 160 180 180 160 180 Prover factor 1.15 1.00 1.0									
Stated current [A] 12.5/6.24 7.74 7.39 7.30 R. Amperes [A] 88.6/4.3 43.3 45.8 48.2 R.C [A] 7.1x(Code H) 5.60/2.80 2.70 3.30 3.80 Stated speed [RPM] 3510 22875 2880 2900 Stated oreure [kgfm] 1.03 1.26 1.26 1.25 cocked rotor torque [%] 180 150 160 180 Strekdown torque [%] 290 210 240 260 Strekdown torque [%] 290 210 240 260 Strekdown torque [%] 290 210 240 260 Strekdown torque [%] 215 (coid) 126 (hot) 255 (coid) 168 (hot) 215 (coid) 102 (hot)									
R. Amperes [A] 88.6/44.3 43.3 45.8 48.2 RC [A] 7.1x(Code H) 5.6x(Code G) 6.2x(Code H) 6.6x(Code G) RC [A] 5.60/2.80 2.70 3.30 3.80 Stated speed [RPM] 3510 2875 2890 2200 Sing [%] 2.50 4.17 3.67 3.33 Stated forque [KgIm] 1.03 1.26 1.26 1.25 ocked rotor torque [%] 290 210 240 260 Stated forque [KgIm] 1.03 1.26 1.26 1.25 Ocked rotor torque [%] 290 210 240 260 Service factor 1.15 1.00 1.00 1.00 Gemperature rise 105 K 105 K 105 K 105 K Efficiency (%) 25% 84.0 84.0 84.0 Power Factor 25% 84.0 84.0 84.0 Power Factor 50% 0.70 0.76 0.71 0.66 75									
RC [A] 7.1x(Code H) 5.6x(Code G) 6.2x(Code H) 6.6x(Code H) kol od current [A] 5.60/2.80 2.70 3.30 3.80 atted speed [RPM] 3510 2275 22890 2200 Stated sroue [RPM] 1.03 1.26 1.26 1.25 cocked rotor torque [%] 290 210 240 260 strekt forque [kgfm] 1.03 1.26 1.26 1.25 cocked rotor torque [%] 290 210 240 260 service factor 1.15 1.00 1.00 1.00 1.00 ferrive factor 1.15 1.00 1.00 1.00 1.00 cocked rotor time 21s (cold) 12s (hot) 28s (cold) 16s (hot) 25s (cold) 14s (hot) 21s (cold) 12s voice levelP 64.0 dB(A) 84.0 84.0 84.0 84.0 Efficiency (%) 25% 0.85 82.5 82.5 82.5 82.5 82.5 82.5 Power Factor 75% 0.80 0.85 <td colspan="2"></td> <td></td> <td colspan="2"></td> <td></td> <td></td> <td></td> <td></td>									
loi load current [A] 5.60/2.80 2.70 3.30 3.80 Rated speed [RPM] 3510 2875 2890 2900 Rated speed [RPM] 1.03 1.26 1.26 1.26 Cocked rotor torque [%] 2800 210 240 280 Service factor 1.15 1.00 1.00 1.00 1.00 Bervice factor 1.15 1.00 1.00 1.00 1.00 1.00 Service factor tori time 21s (cold) 12s (hot) 28s (cold) 14s (hot) 21s (cold) 12s (hot) 25s (cold) 14s (hot) 21s (cold) 12s (hot) 21s (cold) 12s (hot) 21s (cold) 12s (hot) 21s (cold) 12s (hot)									1)
Sated speed [RPM] 3510 2875 2880 2800 2800 2800 2800 2800 2800 2800 2800 2800 2800 2800 2800 333 <td< td=""><td colspan="2"></td><td></td><td colspan="2"></td><td></td><td></td><td></td><td><u>י</u>ן</td></td<>									<u>י</u> ן
Bill [%] 2.50 4.17 3.67 3.33 Rated torque [kgfm] 1.03 1.26 1.26 1.26 Occked rotor torque [%] 180 150 160 180 Streakdown torque [%] 290 210 240 260 Bervice factor 1.15 1.00 100 1.00 Grepreature rise 105 K 105 K 105 K 105 K 105 K Orige reactor 1.15 1.00 1.00 1.00 1.00 Grepreature rise 215 (cold) 12s (hot) 28s (cold) 16s (hot) 25s (cold) 14s (hot) 21s (cold) 12s (hot) Voise level? 64.0 dB(A) 48.0 84.0 84.0 84.0 Power Factor 75% 86.5 82.5 82.5 84.0 84.0 Power Factor 50% 0.70 0.76 0.71 0.66 0.84 Bearing type : 6206 ZZ 6205 ZZ Max. traction : 54 kgf Sealing : : - -									
Rated forque [kgfm] 1.03 1.26 1.00 8.5 82.5 <td colspan="2"></td> <td></td> <td colspan="2"></td> <td></td> <td></td> <td></td> <td></td>									
Jocked rolor lorque [%] 180 150 160 180 Breakdown torque [%] 290 210 240 260 Breakdown torque [%] 290 210 240 260 Bervice factor 1.15 1.00 1.00 1.00 Iemperature rise 105 K 105 K 105 K 105 K cocked rotor time 21s (cold) 12s (hot) 28s (cold) 16s (hot) 25s (cold) 14s (hot) 21s (cold) 12s (hot) Okies level* 64.0 dB(A) 85.5 82.5 82.5 82.5 Efficiency (%) 50% 85.5 82.5 84.0 84.0 Power Factor 50% 0.70 0.76 0.71 0.66 75% 0.80 0.85 0.82 0.79 100% 0.86 0.88 0.86 0.84 Bearing type : 6206 ZC 6205 ZZ 0.79 Sealing : : - - Lubricant mount : - - -		nl							
Breakdown torque [%] 290 210 240 260 Service factor 1.15 1.00 1.00 1.00 1.00 Brenzer factor 1.05 K 105 K 82.5 82.5 82.5 82.5 82.5 82.5 82.5 82.5 84.0 84.0 84.0 84.0 84.0 84.0 84.0 84.0 84.0 84.0 84.0 84.0 84.0 84.0 84.0 84.0 84.0 84.0 84.0 86.5 82.5 84.0 84.0 84.0 84.0 84.0 84.0 84.0 84.0 84.0 84.0 84.0 84.0 84.0 84.0 84.0 84.0 84.0 84.0 84.0									
Service factor 1.15 1.00									
Temperature rise 105 K 106 K 105 K 106 K 105 K 106 K		[,,]							
Locked rotor time 21s (cold) 12s (hot) 28s (cold) 16s (hot) 25s (cold) 14s (hot) 21s (cold) 12s Voise level ² 64.0 dB(A) 66.0 dB(A) 66.0 dB(A) 67.0 dB(A) <td< td=""><td colspan="2"></td><td></td><td colspan="2"></td><td></td><td></td><td></td><td></td></td<>									
Noise level ² 64.0 dB(A) Image: Constraint of the state of the s	•								(hot)
Efficiency (%) 25% 85.5 82.5 82.5 82.5 82.5 82.5 82.5 82.5 82.5 84.0						,(0010)		(0014) 120	<u>(</u>
Efficiency (%) 50% 85.5 82.5		25%							
Efficiency (%) 75% 86.5 84.0			85.5	82.5		82	.5	82.5	
100% 86.5 82.5 84.0 84.0 Power Factor 25% -									
Power Factor 50% 0.70 0.76 0.71 0.66 75% 0.80 0.85 0.82 0.79 100% 0.86 0.88 0.86 0.84 Bearing type : 6206 ZZ 6205 ZZ Max. traction : 54 kgf Sealing : Without Without Max. traction : 54 kgf Lubrication interval : - - - Lubricant amount : - - - Lubricant type : Mobil Polyrex EM Max. compression : 82 kgf Notes USABLE @208V 13.6A SF 1.15 SFA 15.7A These are average values based on tests with sinusoid power supply, subject to the tolerances stipulated in N (1) Looking the motor from the shaft end. (2) Measured at 1m and with tolerance of +3dB(A). MG-1. (3) Approximate weight subject to changes after manufacturing process. (4) At 100% of full load. Performed Checked Date Performed by			86.5		82.5				
Power Factor 75% 0.80 0.85 0.82 0.79 100% 0.86 0.88 0.86 0.84 Bearing type : 6206 ZZ 6205 ZZ 6205 ZZ Max. traction : 54 kgf Sealing : Without Without Without Bearing Seal Bearing Seal Foundation loads Lubrication interval : - - - - Lubricant amount : 82 kgf Lubricant type : Mobil Polyrex EM Max. compression : 82 kgf Notes USABLE @208V 13.6A SF 1.15 SFA 15.7A These are average values based on tests with sinusoid power supply, subject to the tolerances stipulated in N (1) Looking the motor from the shaft end. (2) Measured at 1m and with tolerance of +3dB(A). MG-1. (3) Approximate weight subject to changes after manufacturing process. (4) At 100% of full load. Performed Checked by Rev. Changes Summary Performed Checked Date Page Revis Page Revis	Power Factor	25%							
75% 0.80 0.85 0.82 0.79 100% 0.86 0.88 0.86 0.86 0.84 Bearing type : 6206 ZZ 6205 ZZ 6205 ZZ Max. traction : 54 kgf Sealing : Without Without Bearing Seal Bearing Seal Bearing Seal Foundation loads Lubrication interval : - - - Lubrication : 82 kgf Lubricant amount : - - - - - Lubricant amount : - - - - - Lubricant type : Mobil Polyrex EM Max. compression : 82 kgf - Notes USABLE @208V 13.6A SF 1.15 SFA 15.7A Mobil Polyrex EM Mcs. - - Notes USABLE @208V 13.6A SF 1.15 SFA 15.7A MGG.1. MGG.1. - - (3) Approximate weight subject to changes after manufacturing process. (4) At 100% of full load. - - - - Rev. Changes Summary Performed Checked Date - -<									
Drive end Bearing type Non drive end 6206 ZZ Foundation loads Max. traction Foundation loads Max. traction Sealing Without Without Max. compression : 54 kgf Lubrication interval - - - Lubricant amount - - - Lubricant type Mobil Polyrex EM Notes USABLE @208V 13.6A SF 1.15 SFA 15.7A These are average values based on tests with sinusoin power supply, subject to the tolerances stipulated in N (1) Looking the motor from the shaft end. (2) Measured at 1m and with tolerance of +3dB(A). MG-1. (3) Approximate weight subject to changes after manufacturing process. (4) At 100% of full load. Performed Checked Date Rev. Changes Summary Performed Checked Date Performed by				0.85		0.8	82		
Bearing type : 6206 ZZ 6205 ZZ Max. traction :: 54 kgf Sealing : Without Without Bearing Seal Bearing Seal Max. compression :: 82 kgf Lubrication interval : - - - - - - Lubricant amount : - </td <td>100%</td> <td>0.86</td> <td colspan="2">0.88</td> <td>0.8</td> <td>86</td> <td>0.84</td> <td></td>		100%	0.86	0.88		0.8	86	0.84	
Bearing Seal Bearing Seal Lubrication interval : - Lubricant amount : - Lubricant type : Mobil Polyrex EM Notes USABLE @208V 13.6A SF 1.15 SFA 15.7A This revision replaces and cancel the previous one, which must be eliminated. These are average values based on tests with sinusoid power supply, subject to the tolerances stipulated in N MG-1. (2) Measured at 1m and with tolerance of +3dB(A). (3) Approximate weight subject to changes after manufacturing process. (4) At 100% of full load. MG-1. Performed by Performed Performed by Page Review Page			: 6206 ZZ 620	05 ZZ	Max. traction : 54 kgf				
Lubricant type : Mobil Polyrex EM Notes USABLE @208V 13.6A SF 1.15 SFA 15.7A This revision replaces and cancel the previous one, which must be eliminated. These are average values based on tests with sinusoir power supply, subject to the tolerances stipulated in N MG-1. (1) Looking the motor from the shaft end. (2) Measured at 1m and with tolerance of +3dB(A). MG-1. (3) Approximate weight subject to changes after manufacturing process. (4) At 100% of full load. Performed Checked Date Performed by	C C	/al			·		0		
USABLE @208V 13.6A SF 1.15 SFA 15.7A This revision replaces and cancel the previous one, which must be eliminated. These are average values based on tests with sinusoid power supply, subject to the tolerances stipulated in N MG-1. (1) Looking the motor from the shaft end. (2) Measured at 1m and with tolerance of +3dB(A). (3) Approximate weight subject to changes after manufacturing process. (4) At 100% of full load. Performed Checked Date Performed by Performed by Page Revise		t	: - : Mobil Polyrex E	- EM					
must be eliminated. power supply, subject to the tolerances stipulated in N (1) Looking the motor from the shaft end. mover supply, subject to the tolerances stipulated in N (2) Measured at 1m and with tolerance of +3dB(A). MG-1. (3) Approximate weight subject to changes after manufacturing process. MG-1. (4) At 100% of full load. Performed Checked Date Performed by Performed by Page Revise		13.6A SF 1.	15 SFA 15.7A						
Performed by Performed by Page	must be eliminate (1) Looking the m (2) Measured at 1 (3) Approximate v manufacturing pro	ed. lotor from the lm and with to veight subject ocess.	e shaft end. olerance of +3dB(A).	nich	power supp				
Checked by Page Revis	Rev.	Rev. Changes Sum		ary		Performed	Checked	d Date	!
Date 22/02/2025 1/5	Checked by						Page	Revisi	on
	Date	22/02/202	5				1/5		

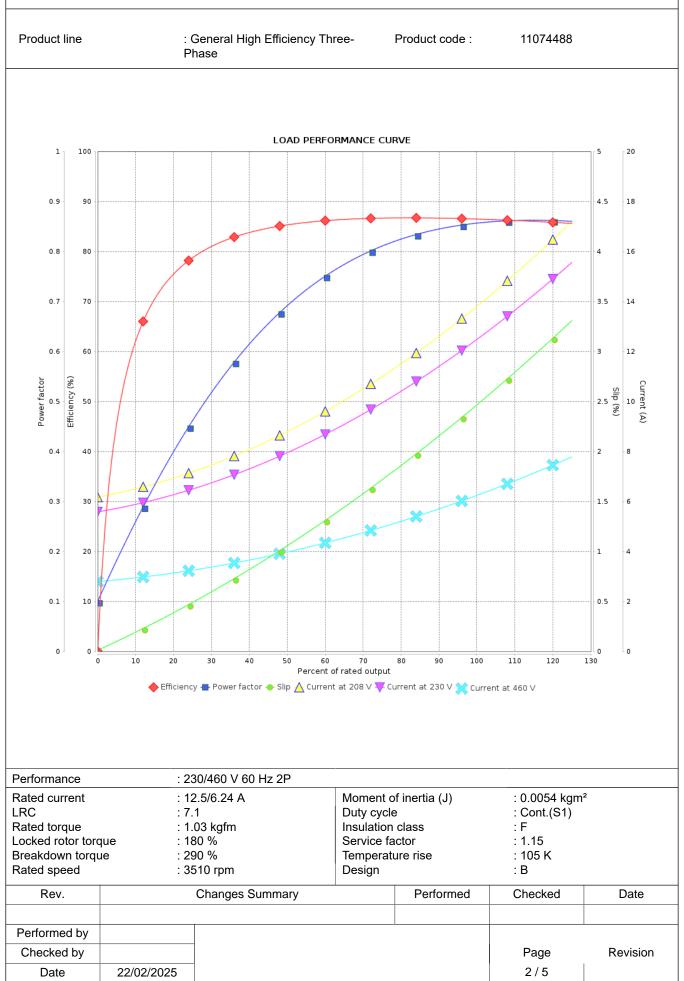
This document is exclusive property of WEG S/A. Reprinting is not allowed without written authorization of WEG S/A. Subject to change without notice

Three Phase Induction Motor - Squirrel Cage

:



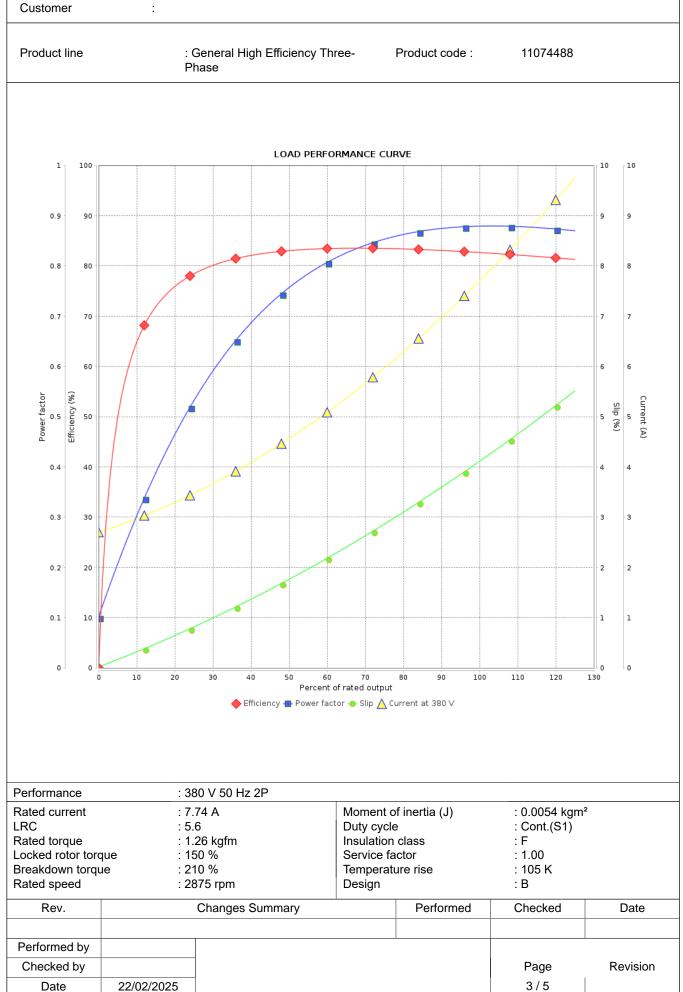
Customer



This document is exclusive property of WEG S/A. Reprinting is not allowed without written authorization of WEG S/A. Subject to change without notice

Three Phase Induction Motor - Squirrel Cage





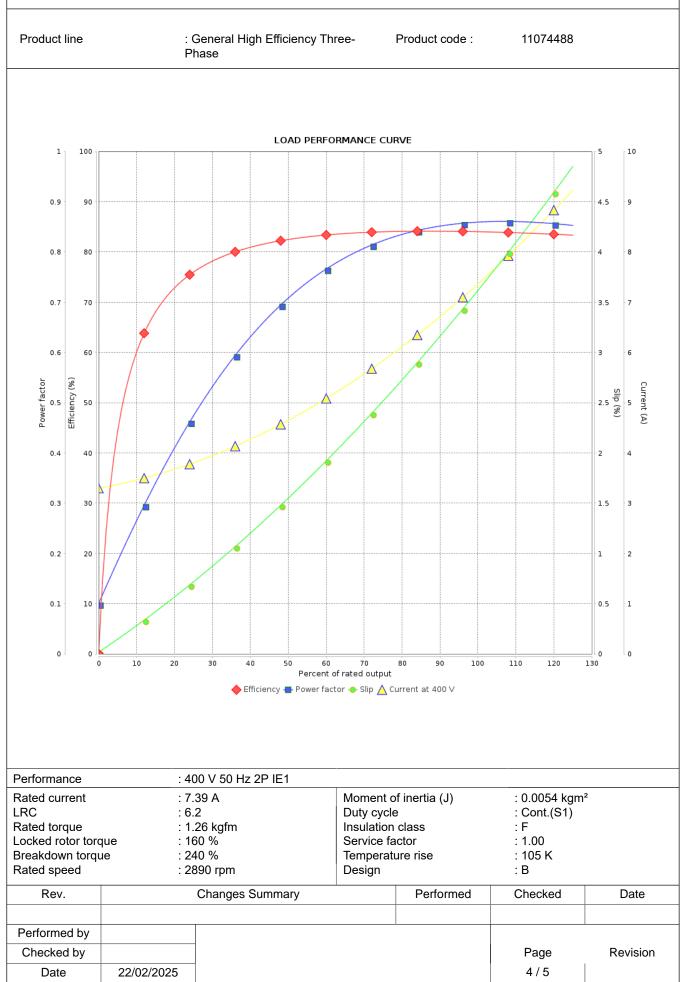
This document is exclusive property of WEG S/A. Reprinting is not allowed without written authorization of WEG S/A.

Three Phase Induction Motor - Squirrel Cage

:



Customer

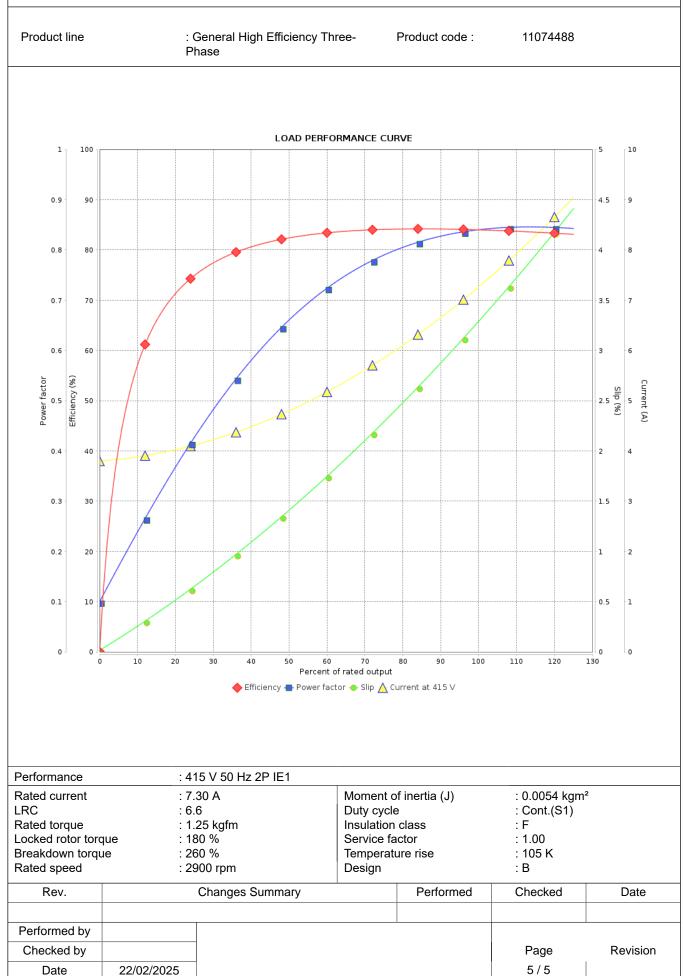


This document is exclusive property of WEG S/A. Reprinting is not allowed without written authorization of WEG S/A. Subject to change without notice

Three Phase Induction Motor - Squirrel Cage

:





This document is exclusive property of WEG S/A. Reprinting is not allowed without written authorization of WEG S/A.

Subject to change without notice