DATA SHEET

Three Phase Induction Motor - Squirrel Cage

:

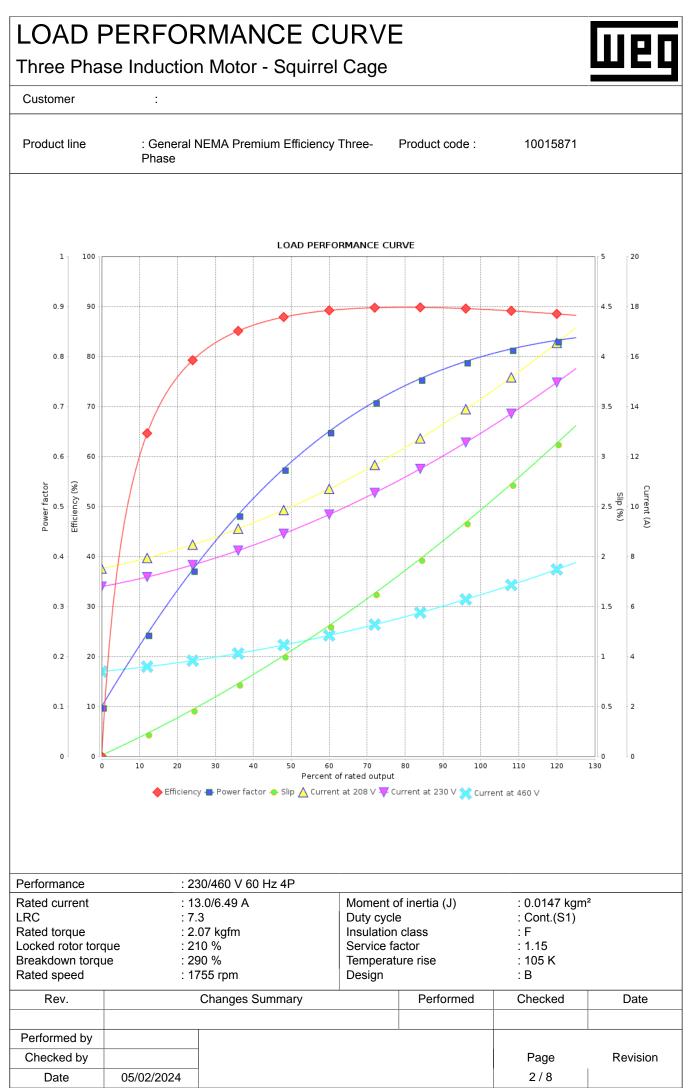


Noise level? 55.0 dB(Å) Image: Constraint of the staft end. Staft end	Insulation class Duty cycle Ambient tempera Altitude									
Deles 4 <td colspan="2">Insulation class Duty cycle Ambient temperature Altitude Protection degree</td> <td colspan="2">: F : Cont.(S1) : -20°C to +40°C : 1000 m.a.s.l. : IP21</td> <td colspan="2">Mounting Rotation¹ Starting method Approx. weight³</td> <td colspan="3">: F-1 : Both (CW and CCW) : Direct On Line : 32.3 kg</td>	Insulation class Duty cycle Ambient temperature Altitude Protection degree		: F : Cont.(S1) : -20°C to +40°C : 1000 m.a.s.l. : IP21		Mounting Rotation ¹ Starting method Approx. weight ³		: F-1 : Both (CW and CCW) : Direct On Line : 32.3 kg			
Frequency [H2] 60 50 44 40 40 415 380 400 416 50 44.1 46.5 48.8 48.8 48.8 48.8 48.5 48.5 14.0 1.30 3.70 4.10 3.30 3.70 4.10 46.5 48.8 14.0 14.40 14.40 14.40 14.40 14.40 14.40 14.40 14.40 14.40 14.33 14.40 14.33 14.40 14.33 14.40 14.35 11.40 11.5 1.15 1.15 1.15 1.15 1.15 1.15 1.15 1.15 1.15 1.15 1.15 1.15										
Sated voltage [V] 230/460 380 400 415 380 400 415 Sated current [A] 13.0/6.49 6.58 6.58 6.52 7.74 7.63 7.54 R. Amperes [A] 94.8/47.4 44.7 46.7 51.5 44.1 46.5 49.8 R.R (PA) 7.3x(Code J) 6.8x(Code J) 7.74 7.63 7.54 .46.7 44.1 46.5 49.8 Stated speci [PM] 7.3x(Code J) 6.8x(Code J) 7.7x(Code L) 5.7x(Code L) 5.7x(Code L) 5.7x(Code L) 5.7x(Code L) 5.7x(Code L) 5.7x(Code L) 5.7x(Code L) 4.10 4450 450 450 450 500 <										
Stated current [Å] 13.0/6.49 6.58 6.52 7.74 7.63 7.54						1				
R. Amperes [A] 94.8/47.4 44.7 46.7 51.5 44.1 46.5 49.8 RC [A] 7.3x(Code J) 6.8x(Code J) 7.1x(Code K) 7.9x(Code L) 5.7x(Code 6.1x(Code H) 6.6x(Coc 6.80/3.40 3.30 3.70 4.10 3.30 3.70 4.10 3.30 3.70 4.10 3.30 3.70 4.10 4.40 1455 1440 14455 1440 14455 1440 14455 1440 14455 1440 14455 1440 14455 1440 14455 1440 14455 1440 14455 1440 1455 1440 1455 1440 1455 1440 1455 1440 1455 1440 1455 1440 1455 1440 1455 1440 1455 1440 1455 1440 1455 1440 1455 1440 1455 1440 1455 1440 1455 1441 1455 1441 1455 1441 1455 1441 1455 1441 1455 1441 1455 1441 1455 1441 1455 1441 1455 1441 1455 1441										
RC [A] 7.3x(Code J) 6.8x(Code J) 7.1x(Code K) 7.9x(Code L) 5.7x(Code G) 6.1x(Code H) 6.6x(Code G) No load current [A] 6.80/3.40 3.30 3.70 4.10 3.30 3.70 4.10 Nated speed [RPM] 1755 1455 1460 1465 1440 1450 Silp [%] 2.07 2.00 1.99 1.98 2.53 2.52 2.50 ocked rotor forque [%] 290 290 320 350 229 250 280 Service factor 1.15 1.15 1.15 1.05 K 105 K 100 K 0.85 5 85.5 85.5										
Construct Construct <t< td=""><td></td><td></td><td></td><td></td><td></td><td></td><td></td><td></td><td></td></t<>										
Pated speed [RPM] 1755 1455 1460 1465 1435 1440 1455 Silp [%] 2.50 3.00 2.67 2.33 4.33 4.00 3.33 Ated torque [kgfm] 2.07 2.00 1.99 1.98 2.53 2.52 2.60 cocked rotor torque [%] 210 229 250 290 190 200 229 Strakdown torque [%] 290 290 320 350 229 250 280 Service factor 1.15 1.15 1.15 1.05 K 105 K		_					Ġ)			
Slip [%] 2.50 3.00 2.67 2.33 4.33 4.00 3.33 Alact forque [Kgm] 2.07 2.00 1.99 1.98 2.53 2.52 2.50 Cocked rotor torque [%] 290 290 320 350 229 250 280 Service factor 1.15 1.15 1.15 1.15 1.00 1.15 1.15 Fernkedwort forque [%] 290 290 320 350 229 250 280 Service factor 1.15 1.15 1.15 1.15 1.00 1.15 1.15 Locked rotor time 21s (cold) 19s (cold) 1										
Rated forque [kgfm] 2.07 2.00 1.99 1.98 2.63 2.62 2.60 cocked rotor torque [%] 210 229 250 290 190 200 220 strakdown torque [%] 290 290 320 350 229 250 280 Service factor 1.15 1.15 1.15 1.15 1.15 1.15 1.15 1.15 1.15 1.15 1.15 1.15 1.00 1.15 1.15 Cacked rotor time 21s (cold) 19s (cold) 10s (cold) 10s (c										
Decked rotor torque [%] 210 229 250 290 190 200 229 Bervice factor 1.15 1.15 1.15 1.15 1.15 1.15 1.15 1.15 1.15 1.15 1.15 1.15 1.05 K 105 K 1		m]								
Breakdown torque [%] 290 290 320 350 229 250 280 Bervice factor 1.15<										
Service factor 1.15										
Temperature rise 105 K		= [70]								
Locked rotor time 21s (cold) 19s (cold) 11s (hot)										
12s (hot) 11s (hot) <t< td=""><td colspan="2"></td><td></td><td></td><td></td><td></td><td></td><td></td><td></td></t<>										
Efficiency (%) 50% 88.5 83.3 83.1 82.9 85.5 85.5 85.5 75% 89.5 86.0 86.1 86.1 86.5 86.5 86.5 100% 89.5 87.7 87.7 87.7 87.7 87.5 87.5 87.5 Power Factor 50% 0.59 0.60 0.55 0.51 0.67 0.62 0.58 Power Factor 50% 0.72 0.72 0.68 0.64 0.78 0.74 0.71 100% 0.80 0.79 0.75 0.73 0.83 0.80 0.78 Sealing : Without Without Without Max. compression : 130 kgf Lubricant amount : - - . Max. compression : 163 kgf USABLE @208V 14.2A SF 1.15 SFA 16.3A Mobil Polyrex EM Moer supply, subject to the tolerances stipulated in NEM. MG-1. (1) Looking the motor from the shaft end. (2) Measured at 1m and with tolerance of +3dB(A). (3) Approximate weight subject to changes after manufactur			12s (hot)						11s (hot)	
Efficiency (%) 75% 89.5 86.0 86.1 86.1 86.5 86.5 86.5 Power Factor 25% 25% 6										
100% 89.5 36.0 36.1 36.1 36.3 36.3 36.5 <th< td=""><td>Efficiency (%)</td><td></td><td></td><td></td><td></td><td>1</td><td></td><td></td><td></td></th<>	Efficiency (%)					1				
Power Factor 25% 0.59 0.60 0.55 0.51 0.67 0.62 0.58 75% 0.72 0.72 0.68 0.64 0.78 0.74 0.71 100% 0.80 0.79 0.75 0.73 0.83 0.80 0.78 Bearing type : 6206 ZZ 6205 ZZ 6205 ZZ 6205 ZZ Max. traction : 130 kgf Sealing : Without Without Bearing Seal Bearing Seal Max. traction : 130 kgf Lubricant amount : - - - - - Lubricant type : Mobil Polyrex EM Max. compression : 163 kgf Notes USABLE @208V 14.2A SF 1.15 SFA 16.3A These are average values based on tests with sinusoidal power supply, subject to the tolerances stipulated in NEM. MG-1. (3) Approximate weight subject to changes after manufacturing process. (4) At 100% of full load. Max Performed Checked by Date										
Power Factor 50% 0.59 0.60 0.55 0.51 0.67 0.62 0.58 75% 0.72 0.72 0.68 0.64 0.78 0.74 0.71 100% 0.80 0.79 0.75 0.73 0.83 0.80 0.78 Bearing type : 6206 ZZ 6205 ZZ 6205 ZZ Max. traction : 130 kgf Sealing : Without Without Max. compression : 163 kgf Lubrication interval : - - - - - Lubricant type : Mobil Polyrex EM Max. compression : 163 kgf Notes USABLE @208V 14.2A SF 1.15 SFA 16.3A These are average values based on tests with sinusoidal power supply, subject to the tolerances stipulated in NEM. MG-1. (2) Measured at 1m and with tolerance of +3dB(A). (3) Approximate weight subject to changes after manufacturing process. (4) At 100% of full load. MG-1. Image: Changes Summary Performed Checked Date Performed by			89.5	87.7	87.7	87.7	87.5	87.5	87.5	
Power Factor 75% 0.72 0.72 0.68 0.64 0.78 0.74 0.71 100% 0.80 0.79 0.75 0.73 0.83 0.80 0.78 Bearing type : 6206 ZZ 6205 ZZ Foundation loads Max. traction : 130 kgf Sealing : Without Without Without Max. traction : 130 kgf Lubrication interval : - - - - - Lubrication interval : - - - - - Lubrication interval : - - - - - Lubrication type : Mobil Polyrex EM Max. compression : 163 kgf Notes USABLE @208V 14.2A SF 1.15 SFA 16.3A These are average values based on tests with sinusoidal power supply, subject to the tolerances stipulated in NEM. MG-1. (1) Looking the motor from the shaft end. (2) Measured at 1m and with tolerance of +3dB(A). (3) Approximate weight subject to changes after manufacturing process. (4) At 100% of full load. Performed Checked Date Performed by			0.50	0.00	0.55	0.54	0.07	0.00	0.50	
100% 0.80 0.79 0.75 0.73 0.83 0.80 0.78 Bearing type : 6206 ZZ 6205 ZZ 6205 ZZ 6205 ZZ Max. traction : 130 kgf Sealing : Without Without Without Max. compression : 163 kgf Lubrication interval : - - - - Lubricant amount : - - - - Lubricant type : Mobil Polyrex EM Max. compression : 163 kgf Notes USABLE @208V 14.2A SF 1.15 SFA 16.3A These are average values based on tests with sinusoidal power supply, subject to the tolerances stipulated in NEM. (1) Looking the motor from the shaft end. (2) Measured at 1m and with tolerance of +3dB(A). MG-1. (3) Approximate weight subject to changes after manufacturing process. (4) At 100% of full load. Performed Checked Date Performed by	Power Factor									
Drive end Non drive end Foundation loads Bearing type : 6206 ZZ 6205 ZZ Sealing : Without Without Bearing Seal Bearing Seal Bearing Seal Max. traction : 130 kgf Lubrication interval : - - - Lubricant amount : - - - Lubricant type : Mobil Polyrex EM Max. traction : 163 kgf Notes USABLE @208V 14.2A SF 1.15 SFA 16.3A These are average values based on tests with sinusoidal power supply, subject to the tolerances stipulated in NEM. (1) Looking the motor from the shaft end. (2) Measured at 1m and with tolerance of +3dB(A). (3) Approximate weight subject to changes after manufacturing process. (4) At 100% of full load. MG-1. Rev. Changes Summary Performed Checked Date Performed by										
Sealing : Without Without Max. compression : 163 kgf Lubrication interval : -		100%	1		L		0.65	0.00	0.78	
Lubricant type : Mobil Polyrex EM Notes USABLE @208V 14.2A SF 1.15 SFA 16.3A This revision replaces and cancel the previous one, which must be eliminated. These are average values based on tests with sinusoidal power supply, subject to the tolerances stipulated in NEM. (1) Looking the motor from the shaft end. (2) Measured at 1m and with tolerance of +3dB(A). MG-1. (3) Approximate weight subject to changes after manufacturing process. (4) At 100% of full load. Performed Checked Date Performed by	Sealing		: Without	t Witho	ut Max. co	Max. compression : 163 kgf				
USABLE @208V 14.2A SF 1.15 SFA 16.3A This revision replaces and cancel the previous one, which must be eliminated. (1) Looking the motor from the shaft end. (2) Measured at 1m and with tolerance of +3dB(A). (3) Approximate weight subject to changes after manufacturing process. (4) At 100% of full load. Rev. Changes Summary Performed Checked by Date Performed by Page Revision	Lubricant amour		: - : Mobi	- I Polyrex EM						
(1) Looking the motor from the shaft end. MG-1. (2) Measured at 1m and with tolerance of +3dB(A). MG-1. (3) Approximate weight subject to changes after manufacturing process. MG-1. (4) At 100% of full load. Performed Checked Date Performed by Performed by Page Revision	USABLE @208V	aces and car								
Performed by Performed by Page Checked by Page Revision	(1) Looking the m(2) Measured at(3) Approximatemanufacturing pr	notor from the 1m and with weight subject ocess.	tolerance of +3			supply, subject	to the tolera	nces stipulate	d in NEMA	
Checked by Page Revision	Rev.		Changes	Summary		Performe	d Che	ecked	Date	
	Performed by									
Date 05/02/2024 1/8	-							-	Revision	

Шер

 Date
 05/02/2024
 1 / 8

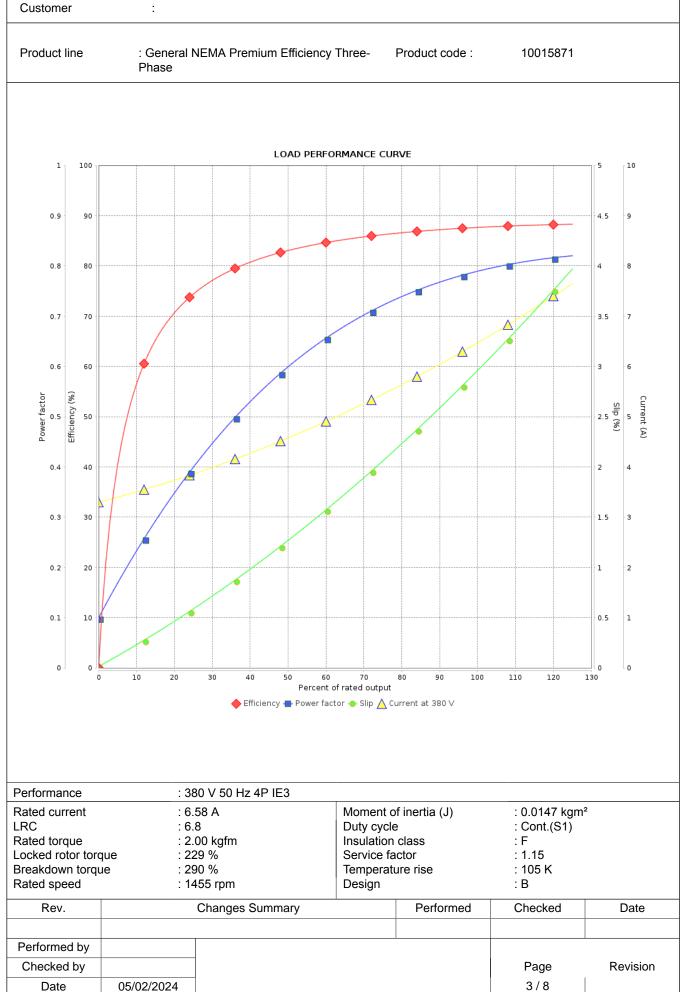
 This document is exclusive property of WEG S/A. Reprinting is not allowed without written authorization of WEG S/A.
 0 his document is exclusive property of WEG S/A.



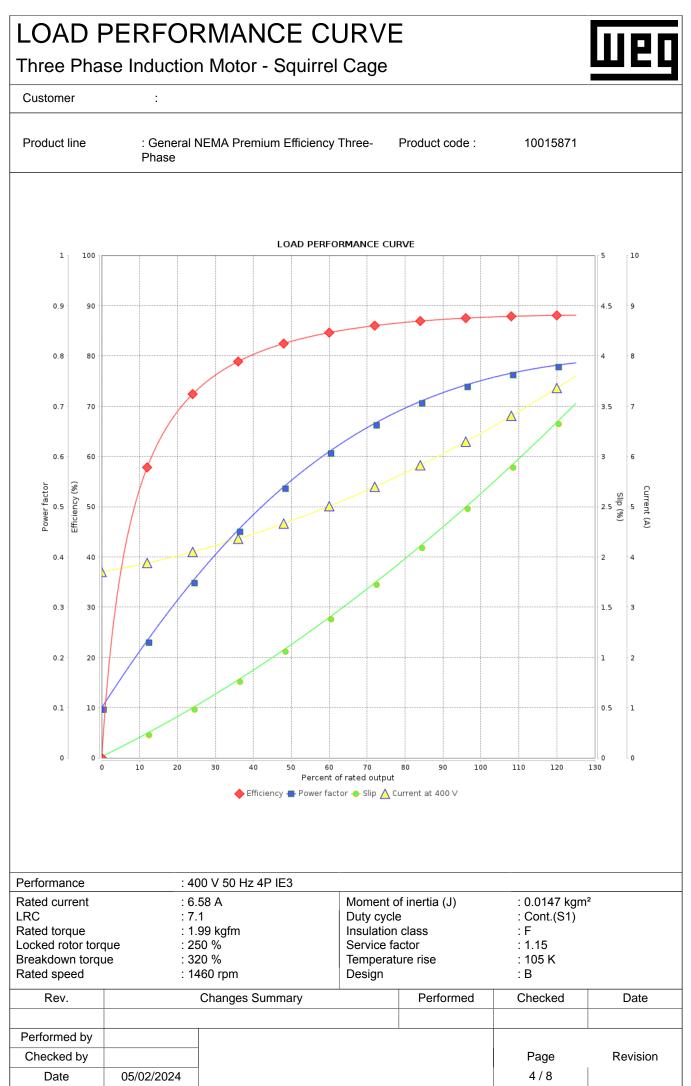
LOAD PERFORMANCE CURVE

Three Phase Induction Motor - Squirrel Cage

Customer



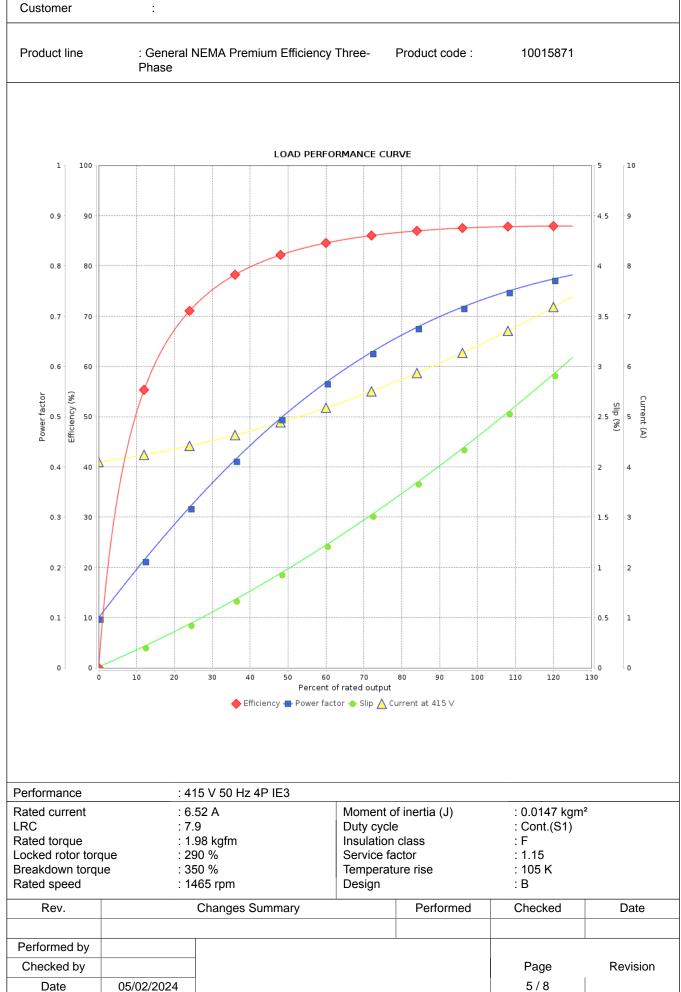
This document is exclusive property of WEG S/A. Reprinting is not allowed without written authorization of WEG S/A.



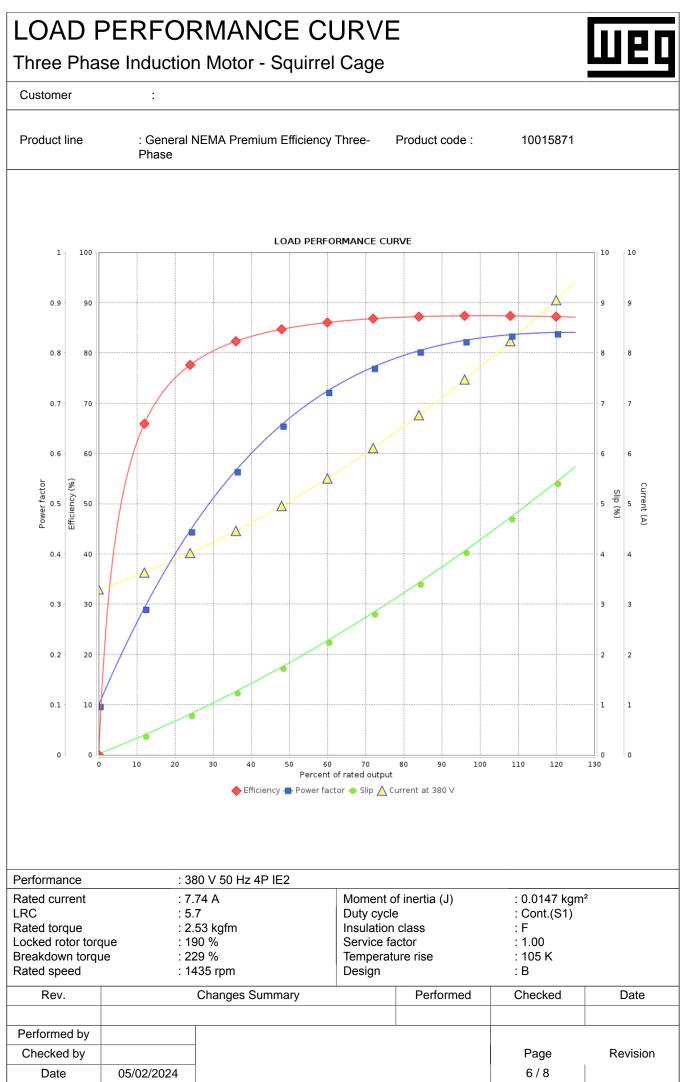
LOAD PERFORMANCE CURVE

Three Phase Induction Motor - Squirrel Cage

Customer



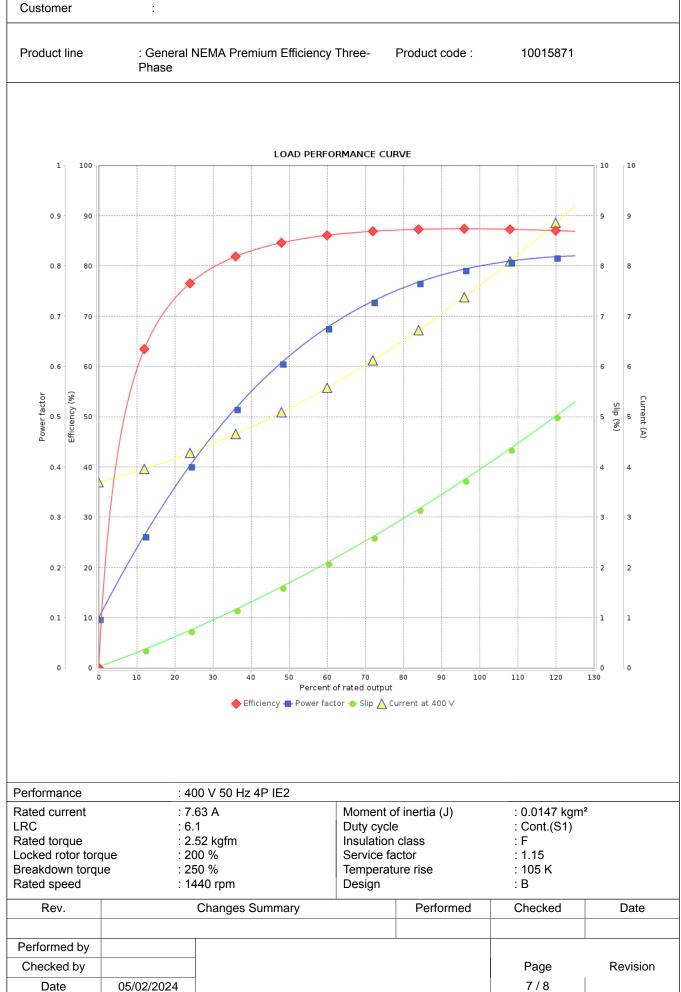
This document is exclusive property of WEG S/A. Reprinting is not allowed without written authorization of WEG S/A.



LOAD PERFORMANCE CURVE

Three Phase Induction Motor - Squirrel Cage

Customer



This document is exclusive property of WEG S/A. Reprinting is not allowed without written authorization of WEG S/A.

